1874-3315/20



RESEARCH ARTICLE

Efficiency of Switchgrass (*Panicum virgatum* L.) Cultivation in the Ukrainian Forest-Steppe Zone and Development of Its New Lines

Svitlana O. Rakhmetova¹, Olena M. Vergun¹, Maksym I. Kulyk², Rostislav Y. Blume^{3,4}, Oleksandr P. Bondarchuk¹, Yaroslav B. Blume³ and Dzhamal B. Rakhmetov^{1,*}

¹M.M. Gryshko National Botanical Garden, National Academy of Sciences of Ukraine, 1, Tymiryazevska Str., Kyiv, 02000, Ukraine ²Poltava State Agrarian Academy, Ministry of Education and Science of Ukraine, 1/3, Skovorody Str., Poltava, 36003, Ukraine ³Institute of Food Biotechnology and Genomics, National Academy of Science of Ukraine, 2a, Osypovskoho Str., Kyiv, 04123, Ukraine ⁴Educational and Scientific Centre "Institute of Biology and Medicine", Taras Shevchenko National University of Kyiv, 2, Academika Glushkova Ave., Kyiv, 03022, Ukraine

Abstract:

Background:

Switchgrass (*Panicum virgatum* L.) is a promising C4-photosynthetising perennial grass and an important energy crop. It is resistant to drought, cold and winter frost, endures flooding and shows high performance at minimal energy consumption for cultivation.

Methods:

The purpose of the work was to develop and introduce high-yielding genotypes of switchgrass and develop effective cultivation technologies for the Forest-Steppe zone of Ukraine. The objective of the study was to evaluate the introduction potential of switchgrass, to establish biologically productive parameters and energy values of different genotypes and the effectiveness of cultivation technologies in the specific geo-climatic zone of Ukraine. To achieve the objectives, a wide range of introductory, biological-morphological, breeding-biotechnological, and agronomic methods have been used.

Results:

The gene pool of *P. virgatum* was collected (33 accessions), ten of which have been investigated, including both introduced genotypes and newly developed breeding lines. The bio-morphological, ecological features, the biochemical composition of plants have been evaluated. The productivity of the above-ground biomass and seeds, as well as the energy value of plants, has been evaluated. High-performance forms with specified yield parameters, biomass sugars, total energy and biofuel output per unit area have been determined.

Conclusion:

A new variety of *P. virgatum* (cv. Zoriane) has been introduced for cultivation. Among the accessions of newly developed genotypes, the most productive lines have been identified. New efficient technologies have been developed to increase the yield potential of switchgrass as a source of raw materials for biofuel production.

Keywords: Biofuel production, C₄ Perennial grass, Cultivation, Energy crop, New genotypes, Switchgrass, Ukrainian Forest-Steppe.

Article HistoryReceived: May 5, 2020Revised: August 13, 2020Accepted: August 20, 202
--

1. INTRODUCTION

Renewables are widely believed to make a significant contribution to the world's energy balance in the foreseeable future. In this context, biofuels are becoming an energy resource of growing importance. Within the plant family *Poaceae*, there are some high-yield and cost-effective sources of biofuels [1], similar to other promising perennial energy crops of the genus *Panicum* L [2 - 4]. Among those, switch-grass (*Panicum virgatum* L.) deserves special attention. In the wild flora, it occurs from the latitude of 55° to the north in southern Canada, the United States and Mexico, and is one of the dominant species in the central North American prairies. The high productivity and perennial nature of switchgrass enable the plantations to be retained for decades. Moreover,

^{*} Address correspondence to this author at Department of Cultural Flora, M.M. Gryshko National Botanical Garden, Natl. Academy of Sciences of Ukraine, 1, Tymiryazevska str., Kyiv, 02000, Ukraine; Tel. +38(050)365-19-30; E-mail: rjb2000.16@gmail.com

unlike corn or millet, switchgrass can grow on nutrientdeficient soils [5 - 9].

Switchgrass refers to the model energy crop with high aboveground productivity that can be considered a real source of renewable fuels and electricity [10]. Switchgrass is identified as an important source of fuel production from cellulosic feedstock. High yields and adaptability to some unfavorable environmental conditions determine, under the right management practice, its beneficial economic, environmental and social potential of its cultivation [11, 12], given the growing interest for new biofuel crops [13 - 17].

Unlike traditional crops, switchgrass does not require annual renewal and use of pesticides and fertilizers [18, 19]. It is a thermophilic plant reproduced by both seeds and rhizomes. Switchgrass has an efficient root system, capable of penetrating up to three meters deep, and grows as a dense shrub of 90 to 250 cm, depending on the genotypes. This plant can grow in different soils – from light sandy to heavy clay soil and from dry to moderately moist. Unaffected by soil acidity, switchgrass can grow at a pH range from 4.6–7.6. Thus, switchgrass can be cultivated on lands not suitable for other crops. This crop is highly resistant to diseases and pests.

Over the recent years, significant attention has been paid to the biochemical composition of plants, which reflect the peculiarities of the accumulation of certain compounds and determine the important components and characteristics of their raw materials: calories, nutrient content, ash, and macronutrients, as well as antioxidants presence. All these parameters depend on the genotype and may vary from cultivar to cultivar [20 - 22]. Switchgrass possesses a valuable chemical composition of aboveground mass, which is typical for biofuel biomass: about 50% carbon, 43% oxygen, and 6% hydrogen. Plants contain 4-6% ash due to a high proportion of leaf mass. A relatively low content of potassium and sodium, combined with a high content of calcium and magnesium in biomass, determines the high combustion temperature and a low likelihood of slagging when burned in boilers [23]. The main components of switchgrass biomass are cellulose (35%), hemicellulose (29%) and lignin (26%) [24, 25]. A single harvest per year provides a sufficient amount of cellulose and lignin [26]. Switchgrass can be used as a cellulosic feedstock for biofuel production, as soil cover for its conservation and erosion prevention, as forage for grazing, as a technical culture for mulching, and as a substrate for mushroom cultivation [24, 27]. In addition, co-cultivation of switchgrass with the ectomycorrhizal fungus under drought condition resulted, in comparison with control plants, in significantly higher biomass productivity and increased macronutrient content [28].

The chlorophyll content is an important feature of this plant to tolerate different temperature conditions [29, 30]. Switchgrass with a C_4 photosynthesis scheme is a high-yielding bioenergy crop and is a valuable source of sugars for bioethanol production [23, 31 - 33]. It was also reported that switchgrass cultivation required a lower energy supply compared to other cereals. Only 0.97-1.34 GJ were required for the production of 1 t of switchgrass straw material vs. 1.99-2.66 GJ needed for the production of 1 t of the biomass of other grain crops [34]. Another study has shown that

switchgrass cultivation requires 0.8 GJ energy input from fossil fuels per 1 t of the dry weight, which is significantly lower than 2.9 GJ per 1 t of dry weight needed for corn biomass growing [35]. Switchgrass' biomass contains about 18.8 GJ of energy per 1 t of absolute dry weight, which provides almost 20:1 return of energy, compared to inputs, spent on its production. These data indicate an extremely efficient correlation between energy generated with a yield of 1 ha and low energy costs for its production. The sustainability and eco-friendliness of switchgrass-based ethanol production could be further increased with the use of alternative variety or by optimizing soil conditions [16].

In Ukraine, previous switchgrass studies covered issues of agricultural technology, seed and biomass yield, reproduction, the biochemical composition of its raw materials, development of high-performance forms and varieties and other aspects [2, 36 - 38]. As a result of the many years of research, for the first time, agrotechnology of switchgrass cultivation for biofuel production has been adopted for the area of the Forest-Steppe of Ukraine. The patterns of plant growth and development under the influence of abiotic factors were established and enabled to optimize technological measures to improve the biomass productivity of this species [2, 38, 39]. The scientific and methodological background, developed in Ukraine, allows the computer-aided modeling, based on the correlation between biological parameters, the actual yield of dry biomass and optimal growing conditions to be applied for the improvement of energy crop cultivation technologies, including switchgrass [40, 41].

An important role in research and development of introduction, breeding and cultivation technologies of energy crops of the *Panicum* genus has been played by M.M. Gryshko National Botanical Garden (NBG) of the National Academy of Sciences of Ukraine (Kyiv). The richest gene pool of *Panicum* accessions has been created at the NBG after many years of research. The high-yield switchgrass forms and varieties, bred at the NBG, are well suited for a sustainable biomass feedstock supply required for the production of second-generation bioethanol [38, 42].

The species in *Panicum* are tolerant of drought as well as cold, frost and flood. These plants have strong adaptability potential and can grow effectively in various temperate climatic conditions. For this reason, they are promising energy crops for the Ukrainian climate conditions. However, despite decades of research, comprehensive studies on the biological, ecological, biochemical features of these plants to develop high-yielding varieties adapted to local conditions still remain to be conducted.

Therefore, the aim of this work was to evaluate the introduction potential of switchgrass plants to establish biologically productive parameters and energy values of different genotypes and the effectiveness of cultivation techniques in a specific geo-climatic zone of Ukraine.

Additionally, the results of the assessment of switchgrass genotypes productivity were summarized, as well as the most promising genotypes, amenable for the development of new varieties, were identified. The results of the study provide insight into biomass production of switchgrass under the climatic conditions of Ukraine and shed light on the possible approaches for more efficient utilization of this crop.

2. MATERIALS AND METHODS

2.1. Plant Material

Representatives of the *Panicum* genus were first introduced under the conditions of Northern Ukraine at the Department of Cultural Flora at the NBG in 1995. Investigation

of the switchgrass potential as a biofuel plant under laboratory and field conditions has been carried out since 2004. Switchgrass introduction studies and breeding experiments on the development of new forms and varieties for bioenergy use were first launched in 2007 and are still ongoing. During this period, a valuable switchgrass gene pool has been created (Fig. 1). The selected forms and varieties of switchgrass are characterized by early maturing, drought resistance, high yield of phytomass and seeds. As a result of the successful breeding work, the variety of Zoriane has been marked with the Ukrainian state certificate (Fig. 2) [43].



Fig. (1). Thirty-three forms and varieties of *Panicum virgatum* from the collection of the NBG: A – accessions 1-11; B – accessions 12-20; C – accessions 21-33.



Fig. (2). Panicum virgatum cv. Zoriane during the flowering phase.

2.2. Field Tests

The initial small ground-plots research was conducted at the NBG. Field trials were conducted at the Agricultural Experimental Production Institute of Plant Physiology and Genetics of the National Academy of Sciences of Ukraine "Hlevakha". Production studies were carried out in the Kyiv region $(50^{\circ}16'06''N \ 30^{\circ}19'15''E)$. The experiments were carried out according to the existing techniques for State variety network and research institutions lasting three to six years in four repetitions [44]. The sizes of the plots were $60-100 \ m^2$, area of growth and accounting of plants – $30-60 \ m^2$. Switchgrass seeds were sown on plots in rows (equally spaced) in a semi-randomized way to keep the same sowing rate within different genotypes. The number of repetitions was four for each genotype. The climate of the area under study (Kyiv) is temperate continental. The average monthly temperature in January is -5.5° C, and $+19.2^{\circ}$ C in July. The absolute minimum was -32.2° C in February 1929, and the absolute maximum was $+39.9^{\circ}$ C in August 1898. The average annual rainfall is 649 mm, the maximum rainfall is in July (88 mm), and the minimum is in October (35 mm). Snow cover is formed in Kyiv in winter, the average height of the roof in February reaches 20 cm, and the maximum was 44 cm [45]. During the study period, the average monthly air temperature was higher than normal in almost all months (Fig. 3) [46].

According to long-term data, the average monthly rainfall during the growing season in the study area is 504 mm (Fig. 4). Measurements have shown that rainfall in 2014 was below normal, exceeding normal in May (91 mm).

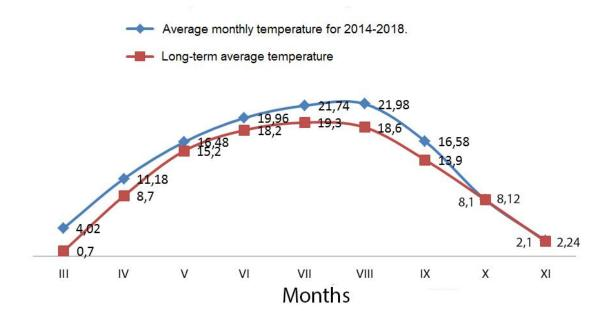


Fig. (3). The average monthly air temperature during the growing season of Panicum virgatum during the years of study (2014-2018), °C.

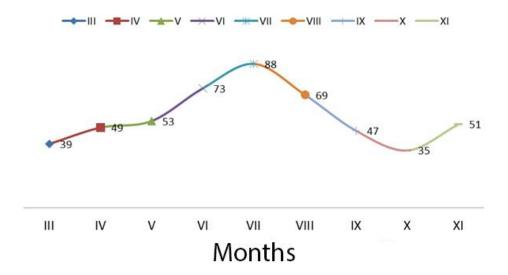


Fig. (4). Average monthly rainfall during the growing season, mm.

In 2015, during the growing season, the rainfall was below the norm except for May, especially in June and August. The arid period was from June to August, when the least amount of rain fell. In 2016, the precipitation was the highest in May, exceeding the norm by almost 270%. During June-September, on the contrary, there was a significant moisture deficit. The rainfall during this period was below the norm by 191-940 mm. Regarding the precipitation during the growing season, 2017 (except for October) was the driest. The lowest level of water delivered to the plants was observed in March, June, and July. During the 2018 vegetative period, rainfall exceeded normal during June and September. Due to the high adaptive potential and stability of the created forms and varieties of switchgrass, adverse weather and climatic conditions did not significantly affect the growth, development and production process.

For the purpose of this study, new forms (9) of switchgrass as well as newly developed variety (1) for Ukraine (from a total of 33 existing genotypes in the collection) were used [47]. In the current research, the following breeding lines and varieties of *P. virgatum* were examined: lines SL-1, SL-2, DN, PP, RB, RL, RR, VP, PL and cultivar Zoriane. Biometric measurements were performed [44]. The plant height and morphological description of their organs were evaluated by measurements and observations. Common morphological terminology was used to describe the morphological features of the structure of representatives of the studied plants [48]. All measurements were done in at least three repetitions (n=3).

2.3. Biochemical Analysis of Biomass

For biochemical analysis, samples were taken in the flowering, fruiting, and seed-maturing phases according to the conventional methods [49]. The determination of absolutely dry matter was done by drying to constant weight at 105 °C, followed by identification of weight reduction of samples (due to moisture evaporation) and calculating of dry weight content (% w/w). The total content of sugars was investigated by Bertrand's method [50] in water extracts. The level of total ash

was determined using the method of combustion in muffleoven (SNOL 7.2-1100, Termolab, Ukraine) at 300-700 °C. The detection of energetic value was conducted on calorimeter IKA-200. Estimation of potential bioethanol production was done according to our previous study on *P. virgatum* [2]. All experiments were done in at least three repetitions (n=3).

2.4. Statistical Analysis

All statistical processing of the obtained data was conducted using OriginPro 9.1 software. Deviations of all means were calculated as a standard deviation (SD). To identify the significance of differences in different morphological and productivity parameters between the studied genotypes, one-way ANOVA was used, which included the calculation of Fisher's least significant differences (LSDs). The LSDs were used to identify homogeneous groups for values of particular morphological or productivity parameters (at p<0.05 significance level). In some cases, SD of means is not denoted in tables (where it was considered unnecessary), since one-way ANOVA includes a comparison of the data using mean values and SD.


Two-way ANOVA was conducted to identify the significance of the influence of factor pairs (genotype-growth stage and genotype-plant organ) on a particular parameter. For verification of differences significance, LSDs were also calculated (at p<0.05 significance level). In all cases for which two-way ANOVA was conducted, homogenous groups for data were identified *via* one-way ANOVA, regardless of the second factor (growth stage or plant organ). This was done to simplify the visual comparison of particular values.

3. RESULTS AND DISCUSSION

It has been established that under the conditions of plant introduction under the described local climate, all forms of switchgrass undergo a complete cycle of development from seed to seed, starting from the first year of life (Fig. 5).

Ap	ril		Ma	y		Jur	le		Jul	У		Au	gust		Sep	temb	ber	Oc	tobeı	
Ι	II	III	Ι	II	III	Ι	II	III	Ι	II	III	Ι	II	III	Ι	ΙΙ	III	Ι	II	III
		1		1	1		1						1							
		The	e regr	owth	phase			Tillering		g phas	hase			Pre-heading phase						
		H	eadin	g pha	se			F	ower	ing pl	nase		Fı	uiting	phase			Fru	it ripe	ning

Fig. (5). Duration of different growth stages of switchgrass plantson the second and subsequent years of introduction.



The seeds ripening stage

Fully matured seeds Plants are ready for harvesting (October)

Fig. (6). Panicum virgatum plants during different periods of vegetation at the NBG (Kyiv).

Switchgrass in Ukrainian Forest-Steppe Zone

At the end of the growing season, the aboveground mass of switchgrass dies, however, regardless of genotype specifics. This plant was characterized by high resistance to winter conditions under the environment of the study. After wintering for the second year, in early spring, the intensive regrowth of plants begins (first ten-day period of April) and their further development occurs at different rates and ends in the autumn period with the formation of viable seeds (Fig. 6).

In the second ten-day period of April, the plants reach a height of 7-10 cm. In early June, the plants developed tillers and were 40-50 cm tall. By the first ten-day period of July, switchgrass plants grow intensively and reach the pre-heading phase. At this time, they were 90-120 cm tall. The intensive growth of plants lasts until the first week of August, when they have fully developed flowers. At this time, plants are 150 to 180 cm tall, while individual forms can be significantly higher - 210-220 cm. By the period of the beginning of the seedripening phase, the biomass growth rates of the plants are slowed down. In some forms, this phase occurred at different rates. Seeds of early-maturing switchgrass forms were fully ripened by the second ten-day period of September. Mediummature forms grew until the third ten-day period of September. The development of late-maturing forms ends by the second or third ten-day period of October, while some forms are able to vegetate until the beginning of frosts (until the second-third ten-day period of November). It is interesting to note that plants of different forms of switchgrass are becoming very parti-colored by autumn (from golden-yellow to purplebrown).

During the first year of growth, switchgrass plants produced shoots very intensively. The number of basic productive stems on the plant in the period of generative development varied from 3-4 to 15 depending on the genotypes and growing conditions. During the second and subsequent years of growth, the number of productive shoots significantly increased from 12-14 to 30-35. The studied switchgrass accessions possessed different types of bush structure, in some cases, bushes were distinguished as erect, semi-spreading or spreading. The number of nodes on the stem varied from 3 to 7, while in some forms, their number could increase up to 10. The diameter of the stem base was approximately 4-6 mm.

The most of switchgrass genotypes are characterized by the absence of generative shoots branching. Only individual plants are able to form up to 4-6 lateral shoots on the main stem. The leaf lamina reaches 50-60 cm in length at an average width of 11-14 mm. The form of a panicle of different switchgrass genotypes can be classified as spreading, lump, oval, pyramidal or compressed (Fig. 7). The length of the panicle of switchgrass in different genotypes reaches 30-40 cm in length, 20-30 cm in width. Depending on the density, the panicles could be differentiated as low dense, medium dense and dense.

The analysis of studies of the biological and morphological features of switchgrass in Ukraine shows that the data obtained by us is unique for the conditions of our region [37, 39, 40].

During the first and the second years of growth, the formation of plants and a gradual increase in all their growth parameters were observed. Plants reached the highest morphometric parameters in the third year. During the period of technical ripening, a significant difference in morphometric parameters was established between the studied switchgrass accessions. According to the basic growth characteristics of plants, such forms of switchgrass were noted as f. VP and f. PP (Table 1).




Fig. (7). Diversity of *Panicum virgatum* panicle forms: 1, 3-4 – late-ripening forms; 2, 5 – early-ripening forms.

Genotype of <i>P</i> .			Number of Internodes on	Lea	aves	
virgatum Plant Height, cm		Stem Diameter, mm the Stem		Stem Number (per clump)	Length, cm	Width, cm
f. VP	208.00±1.09a	5.15±0.07a	6.40±0.20b	7.20±0.20a	68.30±0.28a	1.72±0.05a
f. SL-2	189.50±3.98b	4.90±0.11b	6.80±0.13a	7.00±0.33a	66.78±3.12b	1.58±0.04c
f. PP	206.00±1.71a	5.06±0.04a	6.80±0.52a	7.20±0.2a	67.30±0.93ab	1.63±0.03b
cv. Zoriane	198.40±2.12b	4.92±0.7abc	6.60±0.65ab	7.00±0.33a	69.10±0.34a	1.68±0.07b
f. RR	151.00±5.09c	4.30±0.22c	4.90±0.23c	5.20±0.33b	59.10±0.84c	1.28±0.05d

Table 1. Morphometric characteristics of different switchgrass genotypes.

Homogenous groups are identified separately for each column. Deviation (±) of means is SD.

Table 2. Productivity	v of the above-ground	d mass of switchgrass	depending on th	e genotype durin	g the heading phase (t/ha).

Form, Variety of <i>P. virgatum</i>	Above-Ground Mass	Stems	Leaves
f. VR	41.81c	18.4c	23.41c
f. RB	41.35c	18.61c	22.74c
f. VP	46.1b	19.82b	26.28b
cv. Zoriane	64.16a	27.59a	36.57a

Homogenous groups are identified separately for each column.

During the first year of growth, plants of switchgrass existed in different phases: from budding to the end of flowering. Early and late-ripening forms provide above ground mass yields of 33-43 t/ha and 41.6-54.2 t/ha, respectively. These yields are higher than reported in other studies [51, 52]. Similar to the above-mentioned studies [51, 52], it is confirmed that biomass yield is mostly comprised of stems (62-72%), while the smallest part of yield is devoted to inflorescences. On average, the aboveground mass of late-ripen plants in the first year of growth had a significantly higher calorie content (4204 kcal/kg) and energy yield per unit area (79.8 Gcal/ha), compared to the early-ripen form (4098 kcal/kg and 61.7 Gcal/ha, respectively). On the second-third years of vegetation, during the fruit ripening period, the yield of the aboveground mass was 41.35-41.81 t/ha for early-ripening plant forms, while late-ripening ones possessed higher productivity rates -46.10-64.16 t/ha (Table 2). This data suggests that, in general, switchgrass can be considered as a highly productive energy plant [38].

As the development phase progresses, an augmentation in all plant growth and productivity parameters takes place. Compared to the previous period, plants of early-ripening forms showed enhanced productivity during the flowering phase by 4.5-10.8%, while the late-ripening forms generated a more significant increase - 8.1-20.0% (Table **3**). As in the previous phase, the highest productivity was identified for cv. Zoriane. Regarding the structure of its aboveground mass, 38.3-39.9% is devoted to stems, 39.0-44.8% - to leaves and only 16.7-21.5% is devoted to inflorescences. Obviously, these patterns are inherent in all genotypes of switchgrass, regardless of growth conditions or genotype. This observation is consistent with the similar results of other researchers [53].

Following further progress of developmental phases to the seeds ripening phase, a significant decrease in plant productivity is observed. Compared to the previous period, this indicator in switchgrass is decreased at least by 31.4% (Table 4) in comparison with the flowering phase (Table 3). Significant differences have been observed between the samples by weight of 10 productive stems and, in general, of an individual plant, which is explained by a high number of productive stems per plant. Both the productivity of the individual plant and the yield of the aboveground mass significantly decreased (by 21.6-49.6%) by the end of the growing season in comparison with the previous growing stage. Such patterns of productivity changes were observed previously for different varieties of switchgrass, irrespectively of the region of cultivation [2, 3, 41, 54]. The aboveground mass yield of late-ripening forms was significantly higher (by 58-155.6%) than a similar parameter of the early-ripening ones. According to Rogers et al. [55], the strong yield potential of Alamo switchgrass opens optimistic opportunities for its use as a dual-purpose grass.

Table 3. Productivity of the above-ground mass and structure of switch grass depending on the genotype in the flowering phase (n = 10).

Form, Variety		Mass	, g		Structure of Aboveground Mass,			
Form, variety	Above-ground	Leaves	Stems	Inflorescences	Leaves	Stems	Inflorescences	
f. VR	93.5d	38.2d	37.3d	18d	40.9b	39.9a	19.2b	
f. RB	102.5c	40.0c	40.5c	22b	39.0c	39.5a	21.5a	
f. VP	120.0b	52.8b	47.2b	20c	44.0a	39.3a	16.7c	
cv. Zoriane	141.8a	63.5a	54.3a	24a	44.8a	38.3b	16.9c	

Homogenous groups are identified separately for each column.

Form, Variety plant P. virgatum	Productivity of 10 stems	Per Plant
f. VR	46.3d	185.2d
f. RB	55.5c	222.0c
f. VP	87.9b	334.0b
cv. Zoriane	107.9a	410.0a

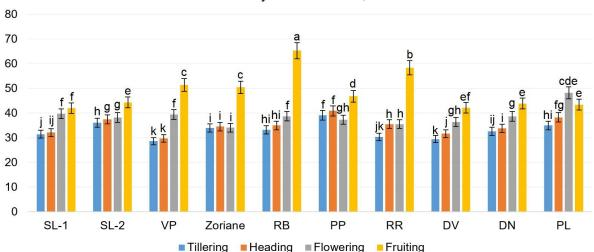
Table 4. Productivity of the above-ground mass of switchgrass depending on the genotype during mass fruit ripening (g).

Homogenous groups are identified separately for each column.

The biochemical composition of switchgrass plants is very important for its use as a raw material for biofuel production [56]. The content of selected biochemical parameters of switchgrass genotypes was identified on different phases of development for different genotypes. The content of dry matter in all genotypes except for f. PL increased during the growing season (from tillering to fruiting) (Fig. 8). For the abovementioned genotypes, the maximal content of dry matter was observed during the flowering period. During the tillering period, this indicator ranged from 28.62% (f. VP) to 39.13% (f. PP); during the heading period - from 29.72% (f. VP) to 40.93% (f. PP); during the flowering period - from 34.05% (f. RR) to 48.21% (f. PL); and during the fruiting period - from 41.96% (f. SL-1) to 65.28% (f. PL). According to Piłat et al. [57], the dry matter content of two switchgrass varieties was 23.17-24.59% at the vegetative phase, 28.0-28.04% at the beginning of earing, 30.69-31.33% at the beginning of flowering. These results varied depending on the varieties and the stage of growth.

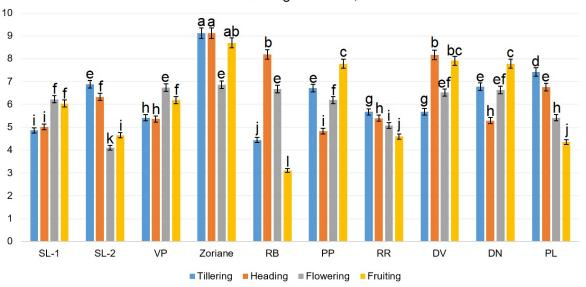
The results of two-way ANOVA showed that all factors under the study made a significant impact on dry matter content (Fig. 8). In particular, the significance of different factors was as follows: for the cultivar F=2.8 at p<0.01, for plant growth stage F=275.9 at p<0.001 and for their interaction -F=2.18 at p=0.004. These findings suggest that dry matter content is significantly changing during the development of *P. virgatum*. The identified LSDs within the performed two-way ANOVA showed that the significant difference is observed between all the examined genotypes (comparing the content of dry matter in general at all stages of growth), except the genotype pairs VP-DN and PP-PL. The highest content of dry matter was identified during the fruiting stage in biomass of cv Zoriane. Fig. (8) denotes homogenous groups of dry matter content, identified *via* LSDs calculation (as a part of one-way ANOVA test), regardless of the development stage.

Accumulation of sugars in the aboveground mass of P. virgatum occurred unevenly during the growing season (Fig. 9). During the tillering period, the total sugar content ranged from 4.44% (f. RB) to 9.15% (cv. Zoriane); during the heading period - from 4.83% (f. PP) to 8.17% (cv. Zoriane); during flowering - from 4.11% (f. SL-2) to 6.86% (cv. Zoriane); during the fruiting period - from 3.11% (f. RB) to 8.69% (cv. Zoriane). Hu et al. [56] reported that switchgrass raw biomass contained 3.7% arabinose, 1.3% galactose, 38% glucose, 22.8% xylose, 22.1% lignin, and 3.7% of ash. According to Butkute et al. [58], carbohydrates composition as well as lignin in dry raw of switchgrass, depended on the stage of growth. According to Piłat et al. [57], the content of water-soluble carbohydrates for two switchgrass varieties was 5.69-6.0% at the vegetative phase, 4.66-4.88% at the beginning of earing and 4.59-5.28% at the beginning of flowering.



Dry matter content, %

Fig. (8). Dry matter content of switchgrass plants depending on the genotype and the development phase.



Total sugar content, %

Fig. (9). Total sugar content in switchgrass plants depending on the genotype and development phase. Homogenous groups are identified, regardless of the growth stages. Deviation (\pm) of means is SD.

Homogenous groups are identified, regardless of growth stages. Deviation (\pm) of means is SD.

The two-way ANOVA, conducted for this dataset (Fig. 9), demonstrated a significant influence of all factors, such as genotype (F=695.38 at p<0.001), plant development phase (F=62.13 at p<0.001) and interaction between them (F=300.34 at p < 0.001) on the total sugar content values. The determined Fisher's LSDs with the two-way ANOVA revealed that total sugar content values were significantly different during all growing stages, as they were different for genotypes cv. Zoriane, f. PP, f. RR, f. DV, f. DN. However, the difference was not significant inside genotype groups SL-1-SL-2-RB and VP-PL. The highest content of total sugar was observed in biomass of cv. Zoriane during tillering, heading and fruiting stages, while the lowest ones were identified in f. RB during fruiting. The identified differences in sugar content can be associated with some physiological processes occurring in plants during development, which influence the sugar levels in green mass. Different genotypes had different patterns of change of sugar content during growth, which could be evidence of genotype-dependent individual response. These findings allow us to suggest that plants with a stable or increasing pattern of change in sugar content could be considered as more valuable for further breeding.

In a comparative study of the mineral composition of *Miscanthus* \times *giganteus* Greef & Deuter, *Arundo donax* L.,

Cynara cardunculus L. and *P. virgatum* L., switchgrass and miscanthus showed the overall better biomass quality than other species [59, 60].

Energy value in the tillering phase ranged from 3964.5 kcal/kg (f. DN) to 4237.7 kcal/kg (f. SL-2); during the ejection of panicles period, from 4004.1 kcal/kg (f. DV) to 4327.3 kcal/kg (f. SL-2); during flowering from 3588.2 kcal/kg (f. PL) to 3719.2 kcal/kg (f. DN); in the period of fruiting from 4102.3 kcal/kg (f. DV) to 4325.4 kcal/kg (f. RB) (Fig. **10**). The energy value of switchgrass biomass can reach up to 17 MJ/kg (approximately 4066 kcal/kg), as it was noted by Zhuo *et al.* (2015) [61] and Giannoulis *et al.* (2017) [62]. These data are consistent with our results.

The two-way ANOVA test (Fig. 10) revealed that the influence of all factors was significant: genotype factor (F=2.8, p=0.007), growth stage (F=275.87, p<0.001) and interaction of genotype and growth stage factors (F=2.19, p=0.004). Taking into account the calculated LSDs during this test, it has been established that the tested genotypes were very similar by their energy value of biomass. Moreover, the analysis revealed that the difference in energy value was not significant between heading and fruiting stages. To summarise, some correlation can be observed between the energy value and the total sugar content changes: both were decreasing following the development from the heading phase to flowering and slightly increasing during the fruiting stage.



Energy value, Kcal/kg

Fig. (10). Energy value of *Panicum virgatum* plants, depending on the investigated genotypes and development phases. Homogenous groups are identified, regardless of growth stages.

Table 5. Switchgrass	productivity from	aboveground n	nass in the i	phase of heading.

Form, Variety of <i>P. virgatum</i>	Yield of Dry Matter,t/ha	Yield of Ethanol, L/ha	Energy Yield from Above-Ground Mass, Gcal/ha
f. VR	11.84c	2960b	51.39b
f. RB	11.28c	2797c	45.12c
f. VP	12.51b	2989b	52.85b
cv. Zoriane	15.48a	3669a	64.94a

Homogenous groups are identified separately for each column

Deviation (\pm) of means is SD.

As a highly productive culture, *P. virgatum* provides a high yield of dry matter and, accordingly, energy and ethanol from the aboveground mass at different stages of development. The plant productivity depends essentially on the form and variety characteristics as well as on the phase of development. A sufficiently large yield of dry matter (11.28-15.48 t/ha) and ethanol (2797-3669 l/ha) in various forms of *P. virgatum* is obtained at the beginning of technical maturity (in the phase of panicle ejection) (Table **5**).

Late-ripen forms prevail both in dry matter and ethanol yield. Within the early maturity group, the highest scores were found in VP, while for the late maturity group, it was found in cv. Zoriane. During the heading phase, the tested samples provided a sufficiently great energy yield from the aboveground mass (45.12-64.94 Gcal/ha). The productivity of switchgrass in dry matter, ethanol, and energy of aboveground mass significantly increased during the flowering phase, when compared to the heading phase. Depending on the genotype, the difference in the yield of dry matter was about 29.6-41.7%, of ethanol - 28.1-39.3% and of energy output from the aboveground mass - 35.7-40.9% (Table **6**).

A study of American varieties of switchgrass in the

Ningxia Province of China showed that cv. Alamo had the highest dry matter with a yield of 44.22 t/ha, cv. Kanlow and Cave-in-Rock had 26.73 and 20.14 t/ha dry matter yield, respectively. The yield of green mass was up to 10.59 t/ha [63]. However, Mantino *et al.* [64] indicated that the biomass yield of the Alamo variety was 13.3 t/ha and Blackwell variety - 7.5 t/ha in Italy. As shown in Table **6**, the yield of the dry mass of some Ukrainian varieties (forms) was higher than the one described above for the American varieties cultivated under the conditions close to those of Italy and less than the same cultivars in China. As reported by Sharma *et al.* [65], the dry matter yield of *P. virgatum* cultivars on the third year of their investigation was 12.36 t/ha.

Among the samples tested, the highest dry matter yield (21.7-34.3%), energy (21.4-34.0%), and ethanol (16.2-29.8%) were obtained from the late-ripening group of plants (f. VP and cv. Zoriane). In the respective ripening groups, f. RB and cv. Zoriane showed the highest productivity levels. At the end of the active vegetation period, the main productivity indicators significantly went down. Specifically, in the seed ripening period, the dry matter output decreased by 9.5-40.1%, ethanol – by 11.5-41.3%, energy – by 6.3-37.7% compared to the flowering phase of development (Table 7).

Form, Variety of switchgrass	Yield of dry matter, t/ha	Energy yield from above-ground mass, Gcal/ha	Yield of ethanol, L/ha
F. VR	14.62c	61.21d	3582d
F. RB	16.33b	68.26c	3936c
F. VP	17.79b	74.29b	4163b
cv. Zoriane	21.93a	91.49a	5110a

Table 6. Productivity of switchgrass from above-ground mass in the flowering phase.

Homogenous groups are identified separately for each column.

Table 7. Switchgrass productivity by dry matter, ethanol and energy output from above-ground mass in the fruit ripening
phase depending on genotype.

Form, variety of switchgrass	Yield of dry matter, t/ha	Yield of ethanol, L/ha	Energy yield from above-ground mass, Gcal/ha
F. VR	8.76d	2102d	38.11d
F. RB	11.33c	2685c	49.29c
F. VP	15.64b	3613b	66.78b
cv. Zoriane	19.84a	4524a	85.71a

Homogenous groups are identified separately for each column.

The productivity of late-ripening forms of switchgrass significantly outweighed that of the early forms. Namely, the difference in the dry matter yield in the aboveground mass was 75.1-78.5%, in ethanol 68.5-71.9% and in energy 73.9-75.2%. It should be noted that by the harvest time, the content of dry matter got significantly higher than in the previous stage, while sugar content went dramatically down. That was clearly a manifestation of the vegetative green mass dying.

Among the tested genotypes, cv. Zoriane demonstrated the highest productivity, while f. VR showed the lowest one. In all the studied accessions, the least content of dry matter was in stems (Table 8). In the leaves, it varied from 84.51% (f. SL-2) to 88.52% (f. SL-1); from 48.54% (f. VP) to 55.38% (f. SL-1) in the stems; and from 82.24% (cv. Zoriane) to 87.09% (f. SL-1) in the inflorescences. Hu *et al.* [56] found that nodes, leaves and internodes of *P. virgatum* samples contained no significant values of carbohydrates.

The two-way ANOVA analysis conducted for the dry matter content dataset showed that only plant organ factor had

a significant influence (F=372.77, p<0.001), while others, including genotype (F=1.55, p=0.2) and genotype-organ factors interaction (F=0.27, p=0.98), were statistically insignificant. These findings indicate that all studied switchgrass genotypes possessed the same dry matter content in different plant organs. However, by the harvesting period, the yield of dry matter would not be determined by this factor. In addition, it was found that during the harvesting period, the stems remained relatively undried and contained 48.54-55.38% of dry matter.

Another two-way ANOVA-test, made for the sugar content dataset, demonstrated that all factors had a significant influence genotype (F=59.83, p<0.001), plant organ (F=150, p<0.001) and their interaction (F=14.9, p<0.001). It was also established that sugar content within leaves and panicles, in general, was not significant. Genotypes SL-1 and PP, as well as Sl-2 and Vp, were not significantly different from each other. The highest content of sugars was found in organs of cv. Zoriane and f. RR.

Switchgrass genotype	Plant organ	Dry matter content, %	Sugar content %
f. SL-1	leaves	88.52±1.58a	0.49±0.02e
	stems	55.38±2.45b	1.20±0.03c
	panicles	87.09±3.54a	0.53±0.05e
f. PP	leaves	88.40±2.44a	0.53±0.06e
	stems	54.51±3.11b	0.86±0.08d
Γ	panicles	85.79±4.22a	1.16±0.07c
cv. Zoriane	leaves	86.21±4.56a	1.59±0.12b
Γ	stems	50.74±2.24bc	2.38±0.21a
Γ	panicles	82.24±5.52a	1.64±0.14b
f. VP	leaves	85.31±2.03a	0.91±0.06cd
Γ	stems	48.54±0.57c	1.96±0.11a
	panicles	83.82±4.42a	0.50±0.02e

Table 8. The total content of sugars and dry matter in the raw materials of different organs of different genotypes of switchgrass during harvesting.

Switchgrass in Ukrainian Forest-Steppe Zone

(Table 8) contd.....

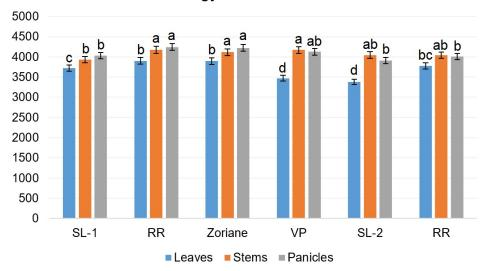
Switchgrass genotype	Plant organ	Dry matter content, %	Sugar content %
f. SL-2	leaves	84.51±6.32a	1.08±0.25c
	stems	52.46±4.13bc	1.57±0.45b
	panicles	85.17±6.22a	0.51±0.23e
f. RR	leaves	84.99±6.26a	0.91±0.21cd
	stems	53.23±0.45b	2.57±0.11a
	panicles	85.92±7.12a	1.16±0.13c

Homogenous groups are identified separately for each column, regardless of the plant organ factor.

It is worth noting that variations in the chemical composition of different switchgrass organs in the present study were lower than those reported in other studies [58]. In our case, the tested varieties of switchgrass contained lower levels of dry matter and sugars in stems (Table 8). Not only for bioenergy purposes, but the investigation of switchgrass raw biomass has also been of interest for agricultural studies (for example, in the USA), due to a realistic possibility of its usage as a forage plant for beef cattle. This research findings show that switchgrass should be harvested for feeding purpose before the maturity stage, when biomass composition is still optimal [60, 66], *i.e.*, for biomass to contain high sugar levels, it has to

be harvested right after the fruiting stage, when their content is still high (Fig. 9). Such prospect of *P. virgatum* cultivation for cattle forage has been supported in a similar study conducted in Mediterranean area which demonstrated that this perennial and high productive plant can serve as a perspective forage crop [64].

The parameters of the energy value of different organs of the studied plants are illustrated in Fig. (11). In leaves, it ranged from 3472.44 kcal/kg (f. VP) to 3904.54 kcal/kg (f. RR); in stems from 3935.32 kcal/kg (f. SL-1) to 4175.28 kcal/kg (f. PP); and in the panicles from 3913.24 kcal/kg (f. SL-2) to 4246.91 kcal/kg (f. RR).



Energy value, Kcal/ha

Fig. (11). Energy value of different organs of switchgrass plants depending on the genotype. Homogenous groups are identified, regardless of plant organs factor. Deviation (\pm) of means is SD.

Table 9. Productivity of switchgrass by the yield of dry matter and energy by plant organs depending on genotype during harvesting.

Switchgrass Genotype	The Investigated Organ	Yield of Dry Matter t/ha	Energy Yield from Above- Ground Mass, Gcal/ha
f. VP	leaves	8.19e	28.44d
	stems	9.36d	39.06c
	panicles	2.58i	10.65gh
	Total*	20.13b*	78.15c*
f. SL-2	leaves	7.35f	24.85e
	stems	9.56d	38.70c
	panicles	1.96j	7.67f
	Total*	18.87c*	71.22d*

(Table	9) contd
--------	----------

Switchgrass Genotype	The Investigated Organ	Yield of Dry Matter t/ha	Energy Yield from Above- Ground Mass, Gcal/ha
f. PP	leaves	7.43f	29.01d
	stems	10.25c	42.79b
	panicles	2.32i	9.85h
	Total*	20.0b*	81.65b*
cv. Zoriane	leaves	11.55b	44.98b
	stems	12.67a	52.15a
	panicles	3.04h	12.84g
	Total*	27.26a*	109.97a*
f. RR	leaves	6.31g	22.54f
	stems	9.88cd	40.24bc
	panicles	1.30k	5.14i
	Total*	17.49d*	67.92e*

Homogenous groups identified separately for each column and denoted only for mean or total values. For values with * homogenous groups were identified separately from other data.

The results of conducted two-way ANOVA have shown significant influence of all factors: genotype factor (F=21.13, p<0.001), plant organ (F=149, p<0.001) and interaction of genotype and plant organ factors (F=6.96, p<0.001). Calculated LSDs revealed that the difference between energy values of stems and panicles is not significant, while the energy value of leaves was lower. Similar findings were described by Giannoulis *et al.* [62], who showed that calorific value in different organs of *P. virgatum* increased in the following order: leaves, stems, floral stems. The latter was found 17.7 MJ/kg (approximately 4234 kcal/kg). Genotypes were differentiated into three significantly various groups: SL-1-VP-RR, PP-Zoriane and SL-2.

The main productive indices of switchgrass are the output of dry matter, energy and heat capacity of the raw material, which depend on the aboveground organs of the plants (Table 9). The stems provide the highest yield of dry matter and energy per unit area, and the lowest rates are in the panicles. In most specimens, the stems were marked by the heat capacity and in the individual specimens in the panicles. Conducted two-way ANOVA for data on biomass yield and energy output (per ha) from different plant organs (Table 9) has shown that influence of all factors and their interactions was statistically significant, which was to be expected. Stems and leaves contributed significantly greater amounts to the total biomass yields than panicles. Additionally, stems provided the vast majority of energy output (per ha), since they possessed a higher calorific value than leaves, and provided more green mass

Genomics associated breeding of switchgrass can help improve the development of high-productive genotypes of this species in the future [67, 68]. Summarizing the obtained results, one of the most important germplasm collections for the introduction and breeding of switchgrass in Ukraine and, probably, in the whole Eastern European region has been created in M.M. Gryshko NBG (Kyiv). This institution has collected a valuable gene pool of plants from the Americas, Europe, and Asia. With the use of traditional breeding techniques, a number of breeding forms and varieties of switchgrass have been developed and successfully approbated in different experimental areas, including cultivation and processing technologies. The obtained genotypes of *P. virgatum* are not inferior to other known perennial energy plants. The results of our research demonstrate the success of introducing switchgrass plants under the climatic conditions of the Forest-Steppe region of Eastern Europe, including Ukraine.

CONCLUSION

Comprehensive studies have been conducted to estimate the morphological, productive and ecological traits, as well as the biochemical composition of 10 switchgrass (Panicum virgatum L.) genotypes from the collection of 33 switchgrass accessions at M.M. Gryshko NBG. The investigated breeding lines and a variety have been introduced, acclimated and developed as high-yielding genotypes suitable for growing in the Ukrainian Forest-Steppe zone. It has been shown that switchgrass undergoes a complete life cycle without abnormalities of developmental stages, starting from the first year of growth. Three types of plants have been described according to their life cycle length: early-ripening (produce seeds by the beginning of September), mid-term-ripening (by the end of September) and late-ripening forms (by mid-October), which are able to tolerate moderate frosts. Additionally, it has been established that the late-ripening form of switchgrass exceeds early-ripening ones by most of the morphometric parameters, which predetermine their high productivity. The biggest difference in morphology between the genotypes has been observed in the third year of growth. It has also been shown that some genotypes (including cv. Zoriane) are able to produce more biomass than the widelyknown variety Alamo.

The vast majority of the studied switchgrass genotypes accumulated dry matter during the growing season, including the fruiting phase. The sugars in the biomass were accumulating unevenly throughout the vegetative period: for most of the genotypes, a decrease in sugar content during the flowering phase was observed. Switchgrass productivity by the yield of dry matter from the aboveground mass during the flowering phase had significantly increased compared to the heading phase. By the end of the active vegetation period of plants, the main productive indicators decreased. The largest proportion in the structure of the aboveground mass was accounted for stems, while the smallest - for the inflorescences.

Switchgrass in Ukrainian Forest-Steppe Zone

The main productive parameters of switchgrass on the yield, such as dry matter, energy value and heat capacity of the raw material, were highly dependent on the aboveground organs of the plants. The prevailing organs in terms of dry matter and energy yield per unit of the area were stems. The lowest energy value, when evaluated between panicles, stems and leaves, has been determined for leaves. Apart from the evaluation of biomass yield and energy output, the possibility of generating second-generation bioethanol has been successfully tested, as well as potential ethanol yield per area unit was estimated (for some genotypes). The most productive lines have been identified, among which special interest possessed cultivar Zoriane. As a result of all conducted breeding investigations, a valuable pool of high-productive switchgrass genotypes has been created, which are suitable for biofuels and amenable for cultivation under the climatic conditions of the Forest-Steppe region of Eastern Europe, including Ukraine.

ETHICS APPROVAL CONSENT TO AND PARTICIPATE

Not applicable.

HUMAN AND ANIMAL RIGHTS

No animals/humans were used for studies that are the basis of this research

CONSENT FOR PUBLICATION

Not applicable.

AVAILABILITY OF DATA AND MATERIALS

The data supporting the findings of the article was not reposited. All the data that the authors intended to share is in the present article.

FUNDING

This research was carried out within the frameworks of R&D project "Selection and creation of high-yielding genotypes of energy plants - potential sources of second generation bioethanol" (State registration N 0113U002925) of R&D Programme of Natl. Academy of Sci. of Ukraine "Biological Resources and New Technologies of Bioconversion" (2013-17).

CONFLICT OF INTEREST

The authors declare no conflict of interest, financial or otherwise.

ACKNOWLEDGEMENTS

We acknowledge the suggestions by Dr. V. Kyrylenko (Institute of Food Biotechnology and Genomics, National Academy of Sciences of Ukraine, Kyiv) aimed to improve the manuscript language.

REFERENCES

[1] Styles D, Jones MB. Energy crops in Ireland: Quantifying the potential life-cycle greenhouse gas reduction of energy-crop electricity. Biomass Bioenergy 2007; 31(11-12): 759-72. [http://dx.doi.org/10.1016/j.biombioe.2007.05.003]

Rakhmetov DB, Vergun OM, Rakhmetova SO. Panicum virgatum L. -[2] promising introduced crop in M.M. Gryshko National Botanical Garden of the NAS of Ukraine Plant Introduction 2014; 63(3): 3-14. (in Ukr.)

[http://dx.doi.org/10.5281/zenodo.1554736]

Ahrens C, Ecker G, Auer C. The intersection of ecological risk [3] assessment and plant communities: an analysis of Agrostis and Panicum species in the northeastern U.S. Plant Ecol 2011; 212: 1629-42

[http://dx.doi.org/10.1007/s11258-011-9936-9]

Kalac P. The required characteristics of ensiled crops used as a [4] feedstock for biogas production: a review. J Agrobiol 2011; 28(2): 85-96

[http://dx.doi.org/10.2478/v10146-011-0010-y]

Monti A. Switchgrass: A valuable biomass crops for energy. London: [5] Springer-Verlag 2012.

[http://dx.doi.org/10.1007/978-1-4471-2903-5]

- [6] Oliveira J, West C, Afif E, Palencia P. Comparison of miscanthus and switchgrass cultivars for biomass yield, soil nutrients, and nutrient removal in northwest Spain. Agron J 2017; 109: 122-30. [http://dx.doi.org/10.2134/agronj2016.07.0440]
- Parrish DJ, Fike JH. Selecting, establishing and managing switchgrass [7] (Panicum virgatum) for biofuels. In: Mielenz J, Ed. Biofuels Methods in Molecular Biology (Methods and Protocols). Totowa, NJ: Humana Press 2009; 581: pp. 27-40.

[http://dx.doi.org/10.1007/978-1-60761-214-8 2]

- [8] Zhang L, Juenger TE, Lowry DB, Behrman KD. Climatic impact, future biomass production, and local adaptation of four switchgrass cultivars. Glob Change Biol Bioenergy 2019; 11(8): 1-15. [http://dx.doi.org/10.1111/gcbb.12609]
- Scagline-Mellor S, Griggs T, Skousen J, Wolfrum E, Holásková I. [9] Switchgrass and giant miscanthus biomass and theoretical ethanol production from reclaimed mine lands. Bioenerg Res 2018; 11: 562-73.

[http://dx.doi.org/10.1007/s12155-018-9915-2]

- [10] Missaoui AM, Fasoula VA, Bouton JH. The effect of low plant density on response to selection for biomass production in switchgrass. Euphytica 2005; 142: 1-12. [http://dx.doi.org/10.1007/s10681-005-0149-y]
- [11] Wilson DM, Dalluge DL, Rover M, Heaton EA, Brown RC. Crop management impacts biofuel quality: influence of switchgrass harvest time on yield, nitrogen and ash of fast pyrolysis products. BioEnergy Res 2013: 6: 103-13. [http://dx.doi.org/10.1007/s12155-012-9240-0]

- [12] Scordia D, Cosentino SL. Perennial energy grasses: resilient crops in a changing European agriculture. Agriculture 2019; 9(10): 169. [http://dx.doi.org/10.3390/agriculture9080169]
- [13] Aimar D, Calafat M, Andrade AM, et al. Drought effects on the early development stages of Panicum virgatum L.: cultivar differences. Biomass Bioenergy 2014; 10: 1-11. [http://dx.doi.org/10.1016/j.biombioe.2014.03.004]
- [14] Kwit C. Stewart CN. Gene flow matters in switchgrass (Panicum virgatum L.), a potential widespread biofuel feedstock. Ecol Appl 2012; 22(1): 3-7.

[http://dx.doi.org/10.1890/11-1516.1] [PMID: 22471071]

- [15] Parrish DJ, Fike JH. The biology and agronomy of switchgrass for biofuels. CRC Crit Rev Plant Sci 2005; 24(5-6): 423-59. [http://dx.doi.org/10.1080/07352680500316433]
- Woli P, Paz JO, Lang DJ, Baldwin BS, Kiniry JR. Soil and variety [16] effect on the energy and carbon balances of switchgrass-derived ethanol. J Sustain Bioenergy Syst 2012; 2: 65-74. [http://dx.doi.org/10.4236/jsbs.2012.24010]
- [17] Klinger JL, Westover TL, Emerson RM, et al. Effect of biomass type, heating rate, and sample size on microwave-enhanced fast pyrolysis product yields and qualities. Appl Energy 2018; 228: 535-45. [http://dx.doi.org/10.1016/j.apenergy.2018.06.107]
- [18] Mitchell R, Vogel KP, Uden DR. The feasibility of switchgrass for biofuel production. Biofuels 2012; 3(1): 47-59. [http://dx.doi.org/10.4155/bfs.11.153]
- Florine SE, Moore KJ, Fales SL, White TA, Burras CL. Yield and [19] composition of herbaceous biomass harvested from naturalized grassland in southern Iowa. Biomass Bioenergy 2006; 30: 522-8. [http://dx.doi.org/10.1016/j.biombioe.2005.12.007]
- [20] Vergun O, Rakhmetov D, Fishchenko V, Rakhmetova S, Shymanska O, Bondarchuk O. The biochemical composition of plant raw material of Panicum virgatum L. varietis. Agrobiodivers Improv Nutr. Health Life Qual 2017; 1: 482-7.

[http://dx.doi.org/10.15414/agrobiodiversity.2017.2585-8246.482]

- [21] Vergun OM, Rakhmetov DB. Antioxidant potential of some plants of *Brassicaceae* Burnett and *Poaceae* Barnhart. Plant Introduction 2018; 77(1): 87-95. [in Ukr.].
- [22] Vergun OM, Rakhmetov DB, Rakhmetova SO, Fishchenko VV. Content of nutrients and energetic value of the plant raw material of switchgrass (*Panicum virgatum* L.) genotypes. Plant Introduction 2018; 80(4): 82-8. [in Ukr.].
- [23] McLaughlin SB, Kzos LA. Development of switchgrass (*Panicum virgatum*) as a bioenergy feedstock in the United States. Biomass Bioenergy 2005; 28(6): 515-35.

[http://dx.doi.org/10.1016/j.biombioe.2004.05.006]

- [24] Jefferson PG, McCaughey MP. Switchgrass (*Panicum virgatum* L.) cultivar adaptation, biomass production, and cellulose concentration as affected by latitude of origin. ISRN Agronomy 2012; 2012763046 [http://dx.doi.org/10.5402/2012/763046]
- [25] Tigunova OO, Shulga SM. New strain-producers of biobutanol. III. Methods of increased butanol accumulation from biomass of switchgrass *Panicum virgatum* L. Biotechnol Acta 2015; 8(4): 92-7. [http://dx.doi.org/10.15407/biotech8.04.092]
- [26] Mohammed YA, Raun W, Kakani G, et al. Nutrient sources and harvesting frequenting on quality biomass production of switchgrass (*Panicum virgatum* L.) for biofuel. Biomass Bioenergy 2015; 81: 242-8.

[http://dx.doi.org/10.1016/j.biombioe.2015.06.027]

[27] Parrish DJ, Fike JH, Bransby DI, Samson R. Establishing and Managing Switchgrass as an Energy Crop. Forage Grazinglands 2008;

[http://dx.doi.org/10.1094/FG-2008-0220-01-RV]

- [28] Ghimire SR, Craven KD. Enhancement of switchgrass (*Panicum virgatum* L.) biomass production under drought conditions by the ectomycorrhizal fungus Sebacina vermifera. Appl Environ Microbiol 2011; 77(19): 7063-7.
- [http://dx.doi.org/10.1128/AEM.05225-11] [PMID: 21841032]
 [29] Liatukas Ž, Lemežienė N, Butkutė B, Cesevičienė J, Dabkevičienė G.
- Chlorophyll values as a measure of genetic variation of switchgrass (*Panicum virgatum* L.) populations under cool temperate climate conditions. Zemdirbyste-Agriculture 2015; 102(2): 159-66. [http://dx.doi.org/10.13080/z-a.2015.102.021]
- [30] Sabir P, Basra SMA, Hussain M, Jamil A. Relationship of photosynthetic pigments and water relations with salt tolerance of proso millet (*Panicum miliaceum* L.) accessions. Pak J Bot 2009; 41(6): 2957-64.
- [31] Keshwani DR, Cheng JJ. Switchgrass for bioethanol and other valueadded applications: a review. Bioresour Technol 2009; 100(4): 1515-23.

[http://dx.doi.org/10.1016/j.biortech.2008.09.035] [PMID: 18976902]

[32] Ma Z, Wood CW, Bransby DJ. Impact of row spacing, nitrogen rate and time of carbon partitioning of switchgrass. Biomass Bioenergy 2001; 20(6): 413-9.

[http://dx.doi.org/10.1016/S0961-9534(01)00008-3]

[33] Escamilla-Treviño LL, Shen H, Uppalapati SR, et al. Switchgrass (*Panicum virgatum*) possesses a divergent family of cinnamoyl CoA reductases with distinct biochemical properties. New Phytol 2010; 185(1): 143-55. [http://dx.doi.org/10.1111/j.1469-8137.2009.03018.x] [PMID]

[http://dx.doi.org/10.1111/j.1469-8137.2009.03018.x] [PMID 19761442]

- [34] Roik MV, Kurylo VL, Ganzhenko OM, Humentik MY. Perspectives of bioenergy development in Ukraine. Sugar Beets 2012; (2-3): 6-8. (In Ukr.).
- [35] Dahl J, Obernberger I. Evaluation of the combustion characteristics of four perennial energy crops (*Arundo donax, Cynara cardanculus, Miscanthus x giganteus and Panicum virgatum*). Proc of the 2nd World Conference on Biomass for Energy, Industry and Climate Protection. Rome, Italy. 2004; pp. May 10-14, 2004; 1265-70.
- [36] Blume Ya, Geletukha GG, Grygoruk IP, et al. Latest bioenergy conversion technologies. Kiev: Agrar Media Group 2010; p. 324. (in Ukr.).
- [37] Roik MV, Rakhmetov DB, Gontarenko SM, et al. Method of conducting examination of varieties of switchgrass (Panicum virgatum L.) for difference, homogeneity and stability. In: Methods of plnt varieties from group fodder and root crops for difference, homogeneity and stability. 2nd Edition. Vinnytsya: FOP Korzun DY 2016; pp. 652-2. (in Ukr.).
- [38] Rakhmetov DB. Theoretical and applied aspects of plant introduction in Ukraine [monograph]. Kiev: Agrar Media Group 2011; p. 398. (in Ukr.).

- [39] Kulyk MI. Agroecological substantiation of switchgrass cultivation (Panicum virgatum L) in conditions of Forest-Steppe of Ukraine: Thesis for Dr Sci Degree in Agricultural Sciences, Kharkiv. 2019; 419. (in Ukr.).
- [40] Kulyk MI, Rakhmetov DB, Kurylo VL. Methods of conducting field and laboratory studies with rod-shaped millet (Panicum virgatum L). Poltava: RVV PDAA 2017; p. 24. (in Ukr.).
- [41] Kurylo VL, Rakhmetov DB, Kulyk MI. Biological features and yield potential of energy crops of the thin-legged family in Ukraine. Bulletin Poltava State Agr Acad 2018; 88(1): 11-7. [in Ukr.].
- [42] Blume YaB, Grygoryuk IP, Dmytruk KV, et al. The system of biological resources use in the newest biotechnologies for alternative fuels production. Kiev: Agrar Media Group 2014; p. 360. (in Ukr.).
- [43] Rakhmetov DB, Rakhmetova SO, Blume YB, Scherbakova TO, Bohatel' LS. Switchgrass (Panicum virgatum L.), variety «Zoriane», Ukrainian plant variety certificate № 150769. State Veterinary and Phytosanitary Service of Ukraine (Invention № 12006002 from 18122012) 2015. (in Ukr.).
- [44] Dospekhov BA. Methods of field experience. Moscow: Agropromizdat 1986; p. 351. (in Russ.).
- [45] Climate of Kyiv [homepage on the Internet; cited 2019 Oct 21]. Available from: https://ukrainskamova.com/publ/zagalni_dani/ukrajina
- [46] Central Geophysical Observatory named after Boris Sreznevsky [homepage on the Internet; cited 2019 Oct 21]. Available from: http://cgo-sreznevskyi.kiev.ua/index.php?fn=k_klimat&f=kyiv
- [47] Rakhmetov DB, Korablova OA, Stadnichuk NO, Andrushchenko OL, Kovtun-Vodianytska SM, Revunova LG. Catalogue of plants of the new cultures division. In: Phytosociocenter, Kyiv. 2014; p. 112. (in Ukr.).
- [48] Zhmylev PY, Alekseev YE, Karpukhina EA, Balandin SA. Plant Biomorphology: Illustrated Dictionary: Textbook. 2nd Ed.. Moscow 2004; p. 256. (In Russ.).
- [49] Krishchenko VP. Methods for assessing the quality of plant products. Moscow: Kolos 1983; p. 192. (in Russ.).
- [50] Heinze PH, Murneek AE. Comparative accuracy and efficiency in determination of carbohydrates in plant material. Mo Agric Exp Stn Res Bull 1940; N 314..
- [51] Miesel JR, Jach-Smith LC, Renz MJ, Jackson RD. Distribution of switchgrass (*Panicum virgatum* L.) aboveground biomass in response to nitrogen addition and across harvest dates. Biomass Bioenergy 2017; 100: 74-83. [http://dx.doi.org/10.1016/j.biombioe.2017.03.012]
- [52] Obaid SS, Huthily KH, Ali HA. Effect of planting dates and row spacing on growth, yield and quality of blue panic (Panicum virgatum L.). J Al-Muthanna Agricult Sci 2019; 7(3) (In Arabic). [http://dx.doi.org/10.18081/mjas/2019-7/263-270]
- [53] Escobar N, Ramírez-Sanz C, Chueca P, Moltó E, Sanjuán N. Multiyear life cycle assessment of switchgrass (*Panicum virgatum* L.) production in the Mediterranean region of Spain: A comparative case study. Biomass Bioenergy 2017; 107: 74-85. [http://dx.doi.org/10.1016/j.biombioe.2017.09.008]
- [54] Burke RH. Quantifying senescence-mediated nutrient loss processes in switchgrass (Panicum virgatum L.) biomass. Graduate Thesis and Dissertations 15670 2016. Available from: https://lib.dr.iastate.edu/etd/15670
- [55] Rogers JK, Nichols B, Biermacher JT, Mosali J. The value of native, warm-season perennial grasses grown for pasture or biofuel in the southern Great Plains, USA. Crop Pasture Sci 2014; 65: 550-5. [http://dx.doi.org/10.1071/CP13396]
- [56] Hu Z, Sykes R, Davis MF, Charles Brummer E, Ragauskas AJ. Chemical profiles of switchgrass. Bioresour Technol 2010; 101(9): 3253-7.

[http://dx.doi.org/10.1016/j.biortech.2009.12.033] [PMID: 20074945]

- [57] Piłat J, Majtkowski W, Majtkowska G, Żurek G, Mikolajczak J. The feeding value assessment of forage from some C-4 grass species in different phases of vegetation. Part III. *Panicum virgatum* L. Plant Breed Seed Sci 2007; 55: 65-73.
- [58] Butkute B, Lemežienė N, Cesevičienė J, Liatukas Ž, Dabkevičienė G. Carbohydrate and lignin partitioning in switchgrass (*Panicum virgatum* L.) biomass as a bioenergy feedstock. Zemdirbyste-Agriculture 2013; 100(3): 251-60. [http://dx.doi.org/10.13080/z-a.2013.100.032]
- [59] Monti A, Di Virgilio N, Venturi G. Mineral composition and ash content of six major energy crops. Biomass Bioenergy 2008; 32: 216-23.

[http://dx.doi.org/10.1016/j.biombioe.2007.09.012]

[60] Davis D, Aiken G, Liewellyng DA, Lea K, Smith SR. Case study:

intake and apparent digestibility by beef calves of Alamo and Cave-in-Rock switchgrass cultivars harvested as hay at 3 different maturities. Prof Anim Sci 2018; 34: 469-73. [http://dx.doi.org/10.15232/pas.2017-01713]

- [61] Zhuo Y, Zhang Y, Xie G, Xiong S. Effects of salt stress on biomass and ash composition of switchgrass (*Panicum virgatum*). Acta Agric Scand B Soil Plant Sci 2015; 65(4): 300-9. [http://dx.doi.org/10.1080/09064710.2015.1006670]
- [62] Giannoulis K, Bartzialis D, Skoufogianni E, Gravalos I, Xiradakis P, Danalatos NG. *Panicum virgatum* L. could be an alternative environmentally friendly feedstock for energy production. SSRG Int J Agric Env Sci 2017; 4(10): 14-3.
- [63] Ma Y, An Y, Shui J, Sun Z. Adaptability evaluation of switchgrass (*Panicum virgatum* L.) cultivars on the Loess Plateau of China. Plant Sci 2011; 181(6): 638-43.
- [http://dx.doi.org/10.1016/j.plantsci.2011.03.003] [PMID: 21958705]
- [64] Mantino A, Ragaglini G. Proc of the 19th Symposium of the European

Grassland Federation. Alghero, Italy. 2017; pp. 7-10 May 2017; 194-6. Sharma N, Piscioneri I, Pignatelli V. An evaluation of biomass yield

- [65] Sharma N, Piscioneri I, Pignatelli V. An evaluation of biomass yield stability of switchgrass (*Panicum virgatum* L.) cultivars. Energy Convers Manage 2003; 44: 2953-8. [http://dx.doi.org/10.1016/S0196-8904(03)00049-9]
- [66] Lemus R, Parrish DJ, Wolf DD. Switchgrass cultivar/ecotype selection and management for biofuels in the upper southeast USA. ScientificWorldJournal 2014; 2014937594
 - [http://dx.doi.org/10.1155/2014/937594] [PMID: 25105170]
- [67] Fiedler JD, Lanzatella C, Edmé SJ, et al. Genomic prediction accuracy for switchgrass traits related to bioenergy within differentiated populations. BMC Plant Biol 2018; 18(1): 142. [http://dx.doi.org/10.1186/s12870-018-1360-z] [PMID: 29986667]
- [68] Lipka AE, Lu F, Cherney JH, Buckler ES, Casler MD, Costich DE. Accelerating the switchgrass (*Panicum virgatum L.*) breeding cycle using genomic selection approaches. PLoS One 2014; 9(11)e112227 [http://dx.doi.org/10.1371/journal.pone.0112227] [PMID: 25390940]

© 2020 Rakhmetova et al.

This is an open access article distributed under the terms of the Creative Commons Attribution 4.0 International Public License (CC-BY 4.0), a copy of which is available at: https://creativecommons.org/licenses/by/4.0/legalcode. This license permits unrestricted use, distribution, and reproduction in any medium, provided the original author and source are credited.