

# The Open Automation and Control Systems Journal

CrossMark

Content list available at: www.benthamopen.com/TOAUTOCJ/ DOI: 10.2174/1874444301810010015, 2018, *10*, 15-24



15

## RESEARCH ARTICLE

## Interval Observer Design for Discrete-Time Switched Systems by Linear Programming Method

Jun Huanga<sup>\*</sup>, Xiang Maa and Guoguang Yina

School of Mechanical and Electrical Engineering, Soochow University, Suzhou, 215131, China

Received: January 14, 2018	Revised: July 24, 2018	Accepted: August 2, 2018

## Abstract:

## **Objective:**

In this paper, the interval observer design problem for discrete-time switched systems is considered. The construction of the observer is designed and the sufficient conditions are derived.

## Methods:

The tool that we employ is the linear programming method, and the multiple linear copositive Lyapunov function is used to analyze the stability of error systems.

## Results:

The corresponding error systems are proved to be both positive and exponentially stable.

## Conclusion:

As far as we know, it is the first piece of work to apply the LP method to design the interval observer for discrete-time switched system.

Keywords: Switched systems, Discrete time, Linear programming, Interval observer, (ADT), (MLCLF).

## **1. INTRODUCTION**

As a kind of an important hybrid system, switched systems have been paid much attention in the past decades [1, 2]. Switched systems have a broad engineering background since they can be used to describe many kinds of practical systems, such as flight control systems, network control systems, power electronics, and so on. Generally, switched systems consist of some subsystems, which are controlled by switching laws. Under the given switching law, only one subsystem can be activated at each time. In order to study the stability of the switched system, some methods have been proposed, such as common Lyapunov function method [3, 4], multiple Lyapunov functions method [5, 6], Average Dwell Time (ADT) method [7 - 10], advanced Lyapunov function method [11 - 13]. As we know, the states cannot be obtained directly, thus the observer's design for switched systems is important. Due to the uncertainty of switching modes, the observer's design for switched systems is not an easy task [14 - 18].

On the other hand, the uncertainty always exists in real systems, it is not feasible for the exact state estimation of an uncertain system. In practice, it is very useful to estimate the upper and lower bound of the states [19]. After introducing the definition of interval observer for the biological system by [20], the investigation of interval observers became a hot topic in the field of control theory [21] and [22] both investigated the interval observers design problem for nonlinear

<sup>\*</sup> Address correspondence to this author at the School of Mechanical and Electrical Engineering, Soochow University, Jixue Road No. 8, Suzhou, Jiangsu, China Tel: +86-18020275530; E-mails: cauchyhot@163.com; jhuang@suda.edu.cn

systems by Linear Programming (LP) method. Specifically [21], considered the uncertainty that is only contained in the state equation, while [22] studied the uncertainty that is contained in the state equation as well as the output equation. By using the coordinate transformation method [23], and [24] addressed the interval observers design problem for nonlinear systems. Under the time-varying transformation [23], established the interval observers frame for time-varying systems with the aid of the Jordan canonical form [24]. proved the existence of time-invariant interval observers for unobservable systems by the time-invariant transformation. Besides, there also exist many other works on the interval observers, such as LPV systems [25], singular systems [26], impulsive systems [27], PDE systems [28]. However, to the best knowledge of the authors, the interval observers for switched systems have been paid little attention [29 - 31].

Motivated by the above discussion, this paper investigates the interval observers design approach for discrete-time switched systems. Different from the mentioned works [29 - 31], the observer gains are constructed by Multiple Linear Copositive Lyapunov Function (MLCLF), and sufficient conditions for the existence of the interval observers are then given by LP forms. The remainder of the paper is organized as follows: Problem formulation as well as the framework of interval observers is given in Section 2. Section 3 presents the sufficient conditions, under which the designed observers are exponentially stable interval observers for the original systems. Section 4 simulates a numerical example to demonstrate the effectiveness of the designed interval observers.

#### Notations

-||x||: the Euclidean norm of the vector x;

 $-x^{T}$ : the transposition of the vector x;

 $-A^{T}$ : the transposition of the matrix A;

 $-x > (\geq) 0$ : its components are positive (nonnegative), *i.e.*,  $x_i > (\geq) 0$ :

- $-A > (\geq) 0$ : its components are positive (nonnegative), *i.e.*,  $A_{ij} > (\geq) 0$ :
- $-\mu(x)$ : is the minimum value of the elements of x;
- $-\overline{\mu}(x)$ : is the maximum value of the elements of x;
- -l: the identity matrix with appropriate dimensions.

## 2. PROBLEM FORMULATION AND PRELIMINARY

Let us consider the following discrete-time switched system

$$x(k+1) = A_{\sigma(k)}x(k) + B_{\sigma(k)}u(k),$$
  

$$y(k) = C_{\sigma(k)}x(k),$$
  

$$x^{-}(0) \le x(0) \le x^{+}(0),$$
  
(1)

where  $x(k) \in \mathbb{R}^n$ ,  $u(k) \in \mathbb{R}^m$  and  $y(k) \in \mathbb{R}^q$  are the state, control input and output of the system, repectively.  $\sigma(k)$  is the switching signal which takes value in a finite set S = 1, 2, ..., N. For any  $\sigma(k) = i \in S$ ,  $A_i$ ,  $B_i$  and  $C_i$  are determined matrices with appropriate dimensions. The upper bound and lower bound of initial state x(0) are  $x^+(0)$  and x(0), and x(0), and x(0) are both known.

Firstly, some general definitions of interval observer are introduced.

**Definition 2.1** [21] An interval observer for (1) is pair of upper and lower recovered states  $\{\hat{x}^+(k), \hat{x}^-(k)\}$ , which satisfy for any k > 0

$$\hat{x}^-(k) \le x(k) \le \hat{x}^+(k),$$

under the initial condition

$$\hat{x}^{-}(0) \le x(0) \le \hat{x}^{+}(0)$$

**Definition 2.2** [17] An interval observer for (1) is said to be exponentially convergent if there exist constants  $\alpha_1 > 0$ ,  $\alpha_2 > 0$ ,  $0 < \beta_1 < 1$ ,  $0 < \beta_2 < 1$  such that for any  $k \ge 0$ 

$$||\hat{x}^{+}(k) - x(k)|| \le \alpha_1 \beta_1^k ||\hat{x}^{+}(0) - x(0)||,$$

and

$$||x(k) - \hat{x}^{-}(k)|| \le \alpha_2 \beta_2^k ||x(0) - \hat{x}^{-}(0)||$$

Then, we design the following interval observer for the system (1):

$$\begin{cases} \hat{x}^{+}(k+1) = A_{\sigma(k)}\hat{x}^{+}(k) + B_{\sigma(k)}u(k) + L_{\sigma(k)}(y - C_{\sigma(k)}\hat{x}^{+}(k)), \\ \hat{x}^{-}(k+1) = A_{\sigma(k)}\hat{x}^{-}(k) + B_{\sigma(k)}u(k) + L_{\sigma(k)}(y - C_{\sigma(k)}\hat{x}^{-}(k)), \\ \hat{x}^{-}(0) = x^{-}(0), \hat{x}^{+}(0) = x^{+}(0), \end{cases}$$

$$(2)$$

where the observer gain  $L_{\sigma(k)} \in \mathbb{R}^{n \times q}$  will be determined later. Subtracting (2) from (1), we obtain the error system:

$$e^{+}(k+1) = (A_{\sigma(k)} - L_{\sigma(k)}C_{\sigma(k)})e^{+}(k),$$
  

$$e^{-}(k+1) = (A_{\sigma(k)} - L_{\sigma(k)}C_{\sigma(k)})e^{-}(k),$$
  

$$e^{+}(0) \ge 0, e^{-}(0) \ge 0,$$
  
(3)

where  $e^+(k) = \hat{x}^+(k) - x(k)$  and  $e^-(k) = x(k) - \hat{x}^-(k)$ . In what follows, we review some basics of positive system and more details can be referred to [17], [14], [33]. Consider the following switched system:

$$x(k+1) = M_{\sigma(k)}x(k), 
 x(0) = x_0 \ge 0,$$
(4)

where  $\sigma(\mathbf{k})$  is defined above, and  $M_i$  is a constant matrix for any  $\sigma(\mathbf{k}) = i \in S$ .

**Definition 2.3** [14] The system (4) is said to be positive if the corresponding trajectory  $x(k) \ge 0$  for any  $k \ge 0$ ,  $i \in S$ .

**Definition 2.4** [14] The matrix  $M_{\sigma(k)}$  is said to be a Schur matrix if all its eigenvalues have a magnitude less than one for any  $i \in S$ .

**Definition 2.5** [17]The system (4) is exponentially stable if there exist constants  $C_1 > 0$  and  $0 < c_2 < 1$  such that  $||x(k)|| \le c_1 c_2^k ||x_0||$  for any  $k \ge 0$ .

**Definition 2.6** [33] Consider the time interval [K, K<sub>2</sub> where  $K_1 \ge 0$ . Let the switching number of  $\sigma(k)$  on [K<sub>1</sub>, K<sub>2</sub>) be  $N_{\sigma}(K_1, K_2)$ . If the following inequality holds

$$N_{\sigma}(k_1, k_2) \leq N_0 + (k_2 - k_1)/\tau^*$$

where  $N_{\varrho} \ge 0$ , and  $\tau^* > 0$  then  $\tau^*$  is an ADT of the switching signal  $\sigma(K)$  and  $N_{\varrho}$  is the chatter bound.

The following lemmas are essential to the main result of the paper.

**Lemma 2.1** [8] The system (4) is positive if and only if  $M_i \ge 0$  for any  $i \in S$ .

Lemma 2.2 [20] If the system (4) is positive, then the following statements are equivalent:

#### 18 The Open Automation and Control Systems Journal, 2018, Volume 10

#### Huanga et al.

- i.  $M_i$  a Schur matrix.
- ii. There exists a vector v > 0 in  $\mathbb{R}^n$  (M<sub>i</sub> 1)v > 0.

#### **3. MAIN RESULT**

In this section, we design the observer gain  $L_i$  and derive sufficient conditions to make the error system (3) both positive and exponentially stable.

**Theorem 3.1** If there exist constants  $0 < \eta < 1$ ,  $\rho > 1$  and vectors  $v^{(i)} \in R^n > 0$ ,  $v^{(j)} \in R^n > 0$ ,  $z^{(i)} \in R^q$ ,  $\forall i, j \in S$ ,  $i \neq j$  such that

$$(A_i^T - \eta I)v^{(i)} + C_i^T z^{(i)} < 0, (5)$$

$$\zeta^{(i)T} v^{(i)} (\zeta^{(i)T} v^{(i)} A_i + \zeta^{(i)} z^{(i)T} C_i) \ge 0,$$
(6)

$$v^{(i)} \le \rho v^{(j)},\tag{7}$$

where  $\zeta^{(i)} \in \mathbb{R}^n \neq 0$  is a pre-specified vector. Then the observer gain is designed by

$$L_{i} = -\frac{\zeta^{(i)} z^{(i)T}}{\zeta^{(i)T} v^{(i)}},$$
(8)

and ADT satisfying

$$\tau^* \ge -\frac{\ln\rho}{\ln\eta'} \tag{9}$$

the error system (3) is both positive and exponentially stable.

*proof* By Definitions 2.1, we know that the upper error  $e^+$  (K) and lower error  $e^-$  (k) should be positive. From Definition 2.3, the errors  $e^+$  (k) and  $e^-$  (k) require exponential stability property. We will complete the proof by two steps:

(i) Positivity. Consider the upper error system, i.e,

$$\begin{cases} e^{+}(k+1) = (A_{\sigma(k)} - L_{\sigma(k)}C_{\sigma(k)})e^{+}(k), \\ e^{+}(0) \ge 0. \end{cases}$$
(10)

It follows from (8) that

$$A_{i} - L_{i}C_{i} = A_{i} + \frac{\zeta^{(i)}z^{(i)T}}{\zeta^{(i)T}v^{(i)}}C_{i}, i \in S.$$
(11)

In view of (6), we can obtain

$$A_i + \frac{\zeta^{(i)} z^{(i)T}}{\zeta^{(i)T} v^{(i)}} C_i \ge 0.$$
(12)

Thus,  $A_i - L_i C_i \ge 0$ . From Lemma 2.1, the error system (10) is positive.

(*ii*) *Exponential stability*. Consider the switching sequence  $\{K_p, p = 1, 2...\}$ , and  $0 < K_1 < K_2 < ...$  Suppose that  $\sigma(K_i) = i \in S$ , we choose the following MLCLF candidate

$$V_i(k) = (e^+(k))^T v^{(i)}.$$
(13)

Let  $K \in [K_i, K_i + 1)$ , we can compute the difference of  $V_i$  as

Interval Observer Design for Discrete-Time

$$\Delta V_{i} = V_{i}(k) - V_{i}(k-1) = (e^{+}(k))^{T} v^{(i)} - (e^{+}(k-1))^{T} v^{(i)}$$
  
=  $(e^{+}(k-1))^{T} (A_{i}^{T} - C_{i}^{T} L_{i}^{T}) v^{(i)} - (e^{+}(k-1))^{T} v^{(i)}$   
=  $(e^{+}(k-1))^{T} (A_{i}^{T} - C_{i}^{T} L_{i}^{T} - I) v^{(i)}.$  (14)

It follows from (8) that

$$\Delta V_i = (e^+(k-1))^T [(A_i^T - I)v^{(i)} + C_i^T z^{(i)}].$$
<sup>(15)</sup>

By (5), we have

$$\Delta V_i \le (\eta - 1)(e^+(k - 1))^T v^{(i)} \le (\eta - 1)V_i(k - 1),$$
(16)

which implies that

$$V_i(k) \le \eta V_i(k-1). \tag{17}$$

Consider the time interval  $[K_1, K)$ , it is deduced from (17) that which implies that

$$V_i(k) \le \eta^{(k-k_l)} V_i(k_l).$$
<sup>(18)</sup>

Since  $e^+(K) \ge 0$  and (7), the following holds

$$(e^{+}(k_{l}))^{T}v^{(i)} \leq \rho(e^{+}(k_{l}))^{T}v^{(j)}, \forall i, j \in S, i \neq j.$$
(19)

Suppose that  $\sigma(K_{i-1}) = j$ , combining (18) with (19) yields

$$V_i(k) \le \rho \eta^{(k-k_l)} V_j(k_l).$$
<sup>(20)</sup>

By Definition 2.6, we have  $l = N_{\sigma} \le N_0 + k/\tau^*$ . It follows from (18)-(20) that

$$V_{i}(k) \leq \rho \eta^{(k-k_{l})} V_{\sigma(k_{l-1})}(k_{l}) \leq \rho \eta^{(k-k_{l-1})} V_{\sigma(k_{l-1})}(k_{l-1})$$
  

$$\leq \cdots \leq \rho^{l} \eta^{k} V_{\sigma(0)}(0)$$
  

$$\leq \exp\{N_{\sigma} \ln \rho\} \exp\{k \ln \eta\} V_{\sigma(0)}(0)$$
  

$$\leq \exp\{(N_{0} + \frac{k}{\tau^{*}}) \ln \rho\} \exp\{k \ln \eta\} V_{\sigma(0)}(0)$$
  

$$\leq c_{1} c_{2}^{k} V_{\sigma(0)}(0),$$
  
(21)

where  $c_1 = \exp\{N_0 \ln \rho\}$ ,  $c_2 = \exp\{\ln \eta + \frac{\ln \rho}{\tau^*}\}$ . Since  $\rho > 1$  and (9), we have  $c_2 < 1$ . (21) is equivalent to

$$(e^+(k))^T v^{(i)} \le c_1 c_2^k V_{\sigma(0)}(0).$$
<sup>(22)</sup>

In view of the positivity of  $e^+(k)$ , the following two inequalities hold

$$(e^{+}(k))^{T}v^{(i)} = \sum_{m=1}^{n} e_{m}^{+}(k)v_{m}^{(i)} \ge \underline{\mu}(v^{(i)})\sum_{m=1}^{n} e_{m}^{+}(k)$$

$$\ge \mu(v^{(i)})||e^{+}(k)||,$$
(23)

#### 20 The Open Automation and Control Systems Journal, 2018, Volume 10

and

$$(e^{+}(0))^{T} v^{(\sigma(0))} = \sum_{m=1}^{n} e_{m}^{+}(0) v_{m}^{(\sigma(0))} \leq \overline{\mu}(v^{(\sigma(0))}) \sum_{m=1}^{n} e_{m}^{+}(0) \leq \sqrt{2} \mu(v^{(\sigma(0))}) ||e_{m}^{+}(0)||.$$
(24)

Let  $c_3 = \frac{\sqrt{2\mu}(v^{(\sigma(0))})}{\underline{\mu}(v^{(i)})} c_1$  it follows from (22)-(24) that

$$||e^{+}(k)|| \le c_3 c_2^{k} ||e^{+}(0)||.$$
<sup>(25)</sup>

Thus we can conclude that the upper error system (10) is both positive and exponentially stable. Then we consider the lower error system, *i.e.*,

$$\begin{cases} e^{-}(k+1) = (A_{\sigma(k)} - L_{\sigma(k)}C_{\sigma(k)})e^{-}(k), \\ e^{-}(0) \ge 0. \end{cases}$$
(26)

Since the lower error system has the same construction as that of the upper error system, consequently we can use the similar method to prove that the positivity and exponential stability of the lower error system. By using (6) and (8),

we can prove that the lower system is positive. If we choose the MLCLF candidate as  $V_i(k) = (e^{-}(k))^T v^{(i)}$ , then we can prove that  $e^{-}(K)$  is exponentially stable by (5) and (7)-(9). The proof is completed.

**Remark 3.1** By solving (5)-(7), we can obtain  $v^{(i)}$  and  $Z^{(i)}$ . By the  $v^{(i)}$ ,  $Z^{(i)}$ , and  $\xi^{(i)}$ , we can determine the gain. Note that the dominator  $\xi(i)T_v(i)$  is a scalar, the expression of  $L_i$  is valid.

**Remark 3.2** Compared with current works [12], [10], [7], the sufficient conditions in this paper are derived by LP forms, which can be easily solved by Matlab.

For the purpose of numerical computation, the following Corollary is necessary.

**Corollary 3.1** If there exist constants  $0 < \eta < 1$ ,  $\rho > 1$  and vectors  $v^{(i)} \in \mathbb{R}^n > 0$ ,  $v^{(j)} \in \mathbb{R}^n > 0$ ,  $z^{(i)} \in \mathbb{R}^q$ ,  $\forall i, j \in S$ ,  $i \neq j$  such that

$$(A_i^T - \eta I)v^{(i)} + C_i^T z^{(i)} < 0, (27)$$

$$\zeta^{(i)T} v^{(i)} > 0,$$
 (28)

$$\zeta^{(i)T} v^{(i)} A_i + \zeta^{(i)} z^{(i)T} C_i \ge 0,$$
<sup>(29)</sup>

$$v^{(i)} \le \rho v^{(j)},\tag{30}$$

$$(A_i^T - \eta I)v^{(i)} + C_i^T z^{(i)} < 0, (31)$$

$$\zeta^{(i)T} v^{(i)} < 0, \tag{32}$$

$$\zeta^{(i)T} v^{(i)} A_i + \zeta^{(i)} z^{(i)T} C_i \le 0, \tag{33}$$

$$v^{(i)} \le \rho v^{(j)}.\tag{34}$$

Then the observer gain is given by (8) and ADT satisfying (9), the error system (3) is positive and exponentially stable.

Proof In fact, we just need argue the condition (5) of Theorem 3.1 in two cases.

- i. If  $\zeta^{(i)T} v^{(i)} > 0$ , it follows from (5) that  $\zeta^{(i)T} v^{(i)} A_i + \zeta^{(i)T} C_i \ge 0$  and (27)-(30) are equivalent to (5)-(7).
- ii. If  $\zeta^{(i)T} v^{(i)} < 0$ , it is deduced from (5) that  $\zeta^{(i)T} v^{(i)} A_i + \zeta^{(i)Z} C_i \leq 0$  and (31)-(34) are equivalent to (5)-(7).

Thus, combining (i) with (ii), we complete the proof.

**Remark 3.3** It is worth pointing out that conditions (5)-(7) can not be solved by Linprog in Matlab since the bilinear term  $(\zeta^{(i)T}v^{(i)})^2$  is contained. Conditions (27)-(30) or (31)-(34) are standard LP forms, and Corollary 3.1 is important to practical computation.

**Remark 3.4** This paper mainly focuses on switched systems without uncertainties or disturbances. All the system matrices are determined. The aim is to design exponentially stable interval observers for discrete-time switched systems. In the future, we will consider the interval observers design for uncertain switched systems.

## 4. NUMERICAL EXAMPLE

Consider the system (1) with two modes, where

 $A_{1} = \begin{bmatrix} -0.1 & -0.3 \\ -0.2 & -0.2 \end{bmatrix}, \quad B_{1} = \begin{bmatrix} 0.1 & 0.2 \\ 0.2 & 0.1 \end{bmatrix},$  $A_{2} = \begin{bmatrix} 0.1 & -0.2 \\ -0.3 & 0.1 \end{bmatrix}, \quad B_{2} = \begin{bmatrix} 0.2 & 0.2 \\ 0.3 & 0.2 \end{bmatrix},$ 

$$C_1 = [0.30.3], \quad C_2 = [0.20.2].$$

Selecting  $\zeta^{(1)} = \zeta^{(2)} = [1; 1], \eta = 0.5, \rho = 1.5$ . By Corollary 3.1, we obtain

$$v^{(1)} = \begin{bmatrix} 128.4588\\ 130.5851 \end{bmatrix}$$
,  $z^{(1)} = 304.1366$ 

$$v^{(2)} = \begin{bmatrix} 114.2839\\137.8171 \end{bmatrix}, \quad z^{(2)} = 389.1809$$

Then the observer gain can be designed as

$$L_1 = \begin{bmatrix} -1.1741\\ -1.1741 \end{bmatrix}, \quad L_2 = \begin{bmatrix} -1.5437\\ -1.5437 \end{bmatrix}.$$

In the simulation, the inputs and initial conditions of systems (1) and (2) are chosen as:

$$u = \begin{bmatrix} \sin t \\ \sin 2t \end{bmatrix}, \quad x_0 = \begin{bmatrix} 1 \\ 2 \end{bmatrix},$$

$$x_0^+ = \begin{bmatrix} 3\\4 \end{bmatrix}, \quad x_0^- = \begin{bmatrix} 0\\1 \end{bmatrix}.$$

#### 22 The Open Automation and Control Systems Journal, 2018, Volume 10

Huanga et al.

The time response of switching signal  $\sigma(t)$  is depicted in Fig. (1). The results of simulation of the interval observer are given in Figs. (2 and 3). It is shown that the upper and lower estimations can converge to the original state after about 1s. From the simulation result, we can conclude that the proposed method is effective.

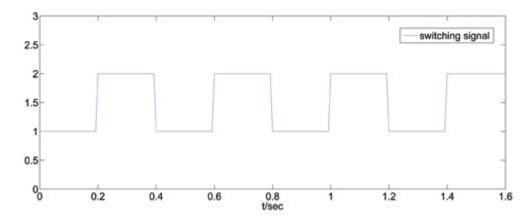


Fig. (1). Simulation of switching signal  $\sigma(t)$ 

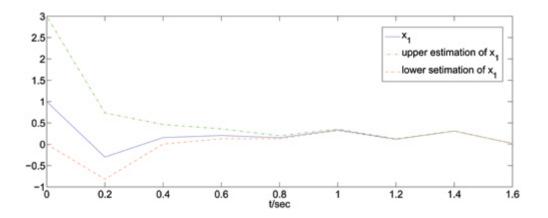


Fig. (2). Evolution of the real state  $x_1$  (K) and the estimations  $\hat{x}_1^+(k)$ ,  $\hat{x}_1^-(k)0$ 

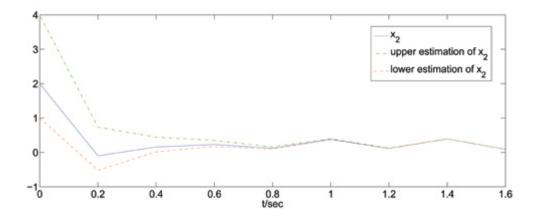


Fig. (3). Evolution of the real state  $x_2(K)$  and the estimations  $\hat{x}_2^+(k)$ ,  $\hat{x}_2^-(k)$ 

## CONCLUSION

In this paper, the interval observer design problem for discrete-time switched systems is considered. The construction of the observer is designed and the sufficient conditions by the LP forms are also given. As far as we know, it is the first piece of work to apply the LP method to design the interval observer for discrete-time switched system. A numerical example is given to show the validity of the proposed method.

## **CONSENT FOR PUBLICATION**

Not applicable.

## **CONFLICT OF INTEREST**

The authors declare no conflict of interest, financial or otherwise.

## ACKNOWLEDGEMENTS

This work is supported by National Natural Science Foundation of China (61403267), Natural Science Foundation of Jiangsu Province (BK20130322), and China Postdoctoral Science Foundation (2017M611903). cauchyhot@163.com [rvt] School of Mechanical and Electrical Engineering, Soochow University, Suzhou, 215131, China

#### REFERENCES

- L. Farina, and S. Rinaldi, *Positive Linear Systems: Theory and Applications.*, John Wiley & Sons: New York, 2000. [http://dx.doi.org/10.1002/9781118033029]
- [2] D. Liberzon, Switching in Systems and Control., Springer Science and Business Media: Berlin, 2012.
- K. Narendra, and J. Balakrishnan, "A common Lyapunov function for stable LTI systems with commuting A-matrices", *IEEE Trans. Automat. Contr.*, vol. 39, no. 12, pp. 2469-2471, 1994.
   [http://dx.doi.org/10.1109/9.362846]
- B. Hu, G. Zhai, and A. Michel, "Common quadratic Lyapunov-like function- s with associated switching regions for two unstable second-order LTI systems", *Int. J. Control*, vol. 75, no. 14, pp. 1127-1135, 2002. [http://dx.doi.org/10.1080/00207170210162096]
- R. Decarlo, M. Branicky, S. Pettersson, and B. Lennartson, "Perspectives and results on the stability and stabilizability of hybrid systems", *Proc. IEEE*, vol. 88, no. 7, pp. 1069-1082, 2000. [http://dx.doi.org/10.1109/5.871309]
- [6] M. Branicky, "Multiple Lyapunov functions and other analysis tools for switched and hybrid systems", Proc. IEEE, vol. 43, no. 4, pp. 475-482, 1998.
- U. Serres, J. Vivalda, and P. Riedinger, "On the convergence of linear switched systems", *IEEE Trans. Automat. Contr.*, vol. 56, no. 2, pp. 320-332, 2011.
   [http://dx.doi.org/10.1109/TAC.2010.2054950]
- [8] X. Zhao, L. Zhang, P. Shi, and M. Liu, "Stability and stabilization of switched linear systems with mode-dependent average dwell time", *IEEE Trans. Automat. Contr.*, vol. 57, no. 7, pp. 1809-1815, 2012. [http://dx.doi.org/10.1109/TAC.2011.2178629]
- W. Xiang, "On equivalence of two stability criteria for continuous-time switched systems with dwell time constraint", *Automatica*, vol. 54, no. 4, pp. 36-40, 2016.
- [10] W. Xiang, "Necessary and su\_cient condition for stability of switched uncertain linear systems under dwell-time constraint", *IEEE Trans. Automat. Contr.*, vol. 61, no. 11, pp. 3619-3624, 2016. [http://dx.doi.org/10.1109/TAC.2016.2524996]
- [11] W. Xiang, J. Lam, and J. Shen, "Stability analysis and II-gain characteriza- tion for switched positive systems under dwell-time constraint", *Automatica*, vol. 85, no. 11, pp. 1-8, 2017.
- W. Xiang, "Paramete-memorized Lyapunov functions for discrete-time systems with time-varying parametric uncertainties", *Automatica*, vol. 87, no. 1, pp. 450-454, 2018.
   [http://dx.doi.org/10.1016/j.automatica.2017.10.001]
- [13] W. Xiang, H. Tran, and T. Johnson, "Robust exponential stability and dis- turbance attenuation for discrete-time switched systems under arbitrary switching", *IEEE Trans. Automat. Contr.*, vol. 63, no. 15, pp. 1450-1456, 2018. [http://dx.doi.org/10.1109/TAC.2017.2748918]
- [14] F. Hamdi, N. Manamanni, N. Messai, and K. Benmahammed, "Hybrid ob- server design for linear switched system via Di\_erential Petri Nets", *Nonlinear Anal. Hybrid Syst.*, vol. 3, no. 3, pp. 310-322, 2009. [http://dx.doi.org/10.1016/j.nahs.2009.01.015]

- J. Lian, Z. Feng, and P. Shi, "Observer design for switched recurrent neural networks: an average dwell time approach", *IEEE Trans. Neural Netw.*, vol. 22, no. 10, pp. 1547-1556, 2011.
   [http://dx.doi.org/10.1109/TNN.2011.2162111] [PMID: 21824843]
- [16] W. Xiang, J. Xiao, and M. Iqbal, "Robust observer design for nonlinear uncer- tain switched systems under asynchronous switching", *Nonlinear Anal. Hybrid Syst.*, vol. 6, no. 1, pp. 754-773, 2012. [http://dx.doi.org/10.1016/j.nahs.2011.08.001]
- [17] A. Tanwani, H. Shim, and D. Liberzon, "Observability for switched linear systems: characterization and observer design", *IEEE Trans. Automat. Contr.*, vol. 58, no. 4, pp. 891-904, 2013.
   [http://dx.doi.org/10.1109/TAC.2012.2224257]
- [18] X. Zhao, H. Liu, J. Zhang, and H. Li, "Multiple-mode observer design for a class of switched linear systems", *IEEE Trans. Autom. Sci. Eng.*, vol. 12, no. 1, pp. 272-280, 2014. [http://dx.doi.org/10.1109/TASE.2013.2281466]
- [19] A. Agresti, and B. Coull, "Approximate is better than exact for interval esti- mation of binomial proportions", Am. Stat., vol. 52, no. 2, pp. 119-126, 1998.
- J. Gouze, A. Rapaport, and Z. Hadj-Sadok, "Interval observers for uncertain biological systems", *Ecol. Modell.*, vol. 133, no. 1-2, pp. 45-56, 2000.
   [http://dx.doi.org/10.1016/S0304-3800(00)00279-9]
- [21] M. Rami, C. Cheng, and C. Prada, "Tight robust interval observers: an LP approach", Proc. 47<sup>th</sup> IEEE CDC 2008, 2008 [http://dx.doi.org/10.1109/CDC.2008.4739280]
- [22] M. Bolajraf, and M. Rami, "A robust estimation approach for uncertain sys- tems with perturbed measurements", *Int. J. Robust Nonlinear Control*, vol. 26, no. 4, pp. 834-852, 2016. [http://dx.doi.org/10.1002/rnc.3340]
- [23] F. Mazenc, and O. Bernard, "Interval observers for linear time-invariant sys- tems with disturbances", *Automatica*, vol. 47, no. 1, pp. 140-147, 2011.
   [http://dx.doi.org/10.1016/j.automatica.2010.10.019]
- [24] D.E. mov, T. Raissi, S. Chebotarev, and A. Zolghadri, "Interval state ob- server for nonlinear time varying systems", *Automatica*, vol. 49, no. 1, pp. 200-205, 2013.
   [http://dx.doi.org/10.1016/j.automatica.2012.07.004]
- [25] Y. Wang, D. Bevly, and R. Rajamani, "Interval observer design for LPV systems with parametric uncertainty", Automatica, vol. 60, no. 10, pp. 79{85-113, 2015.
- [26] G. Zheng, D.E Mov, F. Bejarano, W. Perruquetti, and H. Wang, "Interval observer for a class of uncertain nonlinear singular systems", *Automatica*, vol. 71, no. 9, pp. 159-168, 2016. [http://dx.doi.org/10.1016/j.automatica.2016.04.002]
- [27] K. Degue, D.E. Mov, and J. Ny, "Interval observer approach to output sta- bilization of linear impulsive systems", Proc. 20th IFAC WC 2017, 2017
- [28] T. Kharkovskaia, D.E. Mov, A. Polyakov, and J. Richard, "Interval observers for PDEs: approximation approach", Proc. 20<sup>th</sup> IFAC WC 2017, 2017
- [29] Z. He, and W. Xie, "Control of non-linear switched systems with average dwell time: interval observer-based framework", *IET Control Theory Appl.*, vol. 10, no. 1, pp. 10-16, 2016. [http://dx.doi.org/10.1049/iet-cta.2015.0285]
- [30] S. Guo, and F. Zhu, "Interval observer design for discrete-time switched sys- tem", Proc. 20th IFAC WC 2017, 2017
- [31] H. Ethabet, T. Raissi, M. Amairi, and M. Aoun, "Interval observers design for continuous-time linear switched systems", *Proc.* 20<sup>th</sup> IFAC WC 2017, 2017
  - [http://dx.doi.org/10.1016/j.ifacol.2017.08.853]
- [32] T. Kaczorek, Positive 1D and 2D Systems., Springer: London, 2002. [http://dx.doi.org/10.1007/978-1-4471-0221-2]
- [33] X. Zhao, L. Zhang, P. Shi, and M. Liu, "Stability of a class of switched positive linear systems with average dwell time switching", *Automatica*, vol. 48, no. 6, pp. 1132-1137, 2012. [http://dx.doi.org/10.1016/j.automatica.2012.03.008]
- [34] M. Rami, and F. Tadeo, "Positive observation problem for linear discrete positive systems", Proc. 45<sup>th</sup> IEEE CDC 2006, 2006 [http://dx.doi.org/10.1109/CDC.2006.377749]

<sup>© 2018</sup> Huanga et al.

This is an open access article distributed under the terms of the Creative Commons Attribution 4.0 International Public License (CC-BY 4.0), a copy of which is available at: https://creativecommons.org/licenses/by/4.0/legalcode. This license permits unrestricted use, distribution, and reproduction in any medium, provided the original author and source are credited.