Supplementary Material

A Highly Convenient Procedure for Oligodeoxynucleotide Purification

Durga Pokharel and Shiyue Fang

Department of Chemistry, Michigan Technological University, 1400 Townsend Drive, Houghton, MI 49931 USA

TABLE OF CONTENTS

Recipes for preparation of polymerization solutions	S2
HPLC conditions	S2
HPLC of crude ODN 2, faster gradient	S3
HPLC of pure ODN 2, faster gradient	S3
HPLC of crude 19-mer ODN 3 , faster gradient	S4
HPLC of pure 19-mer ODN 3 , faster gradient	S4
HPLC of ODNs 2 and 3, faster gradient	S5
HPLC of pure ODN 2, slower gradient	S5
HPLC of pure ODN 3 , slower gradient	S6
HPLC of ODNs 2 and 3, slower gradient	S6
HPLC of ODN 4 treated with ammonia	S7
HPLC of residue from 4 th extraction of gel	S7
HPLC of blank control experiment	S8

RECIPES FOR PREPARATION OF POLYMERIZATION SOLUTIONS

3.7 M of *N*,*N*-Dimethylacrylamide and 0.37 M *N*,*N'*-methylenebis(acrylamide) solution (cross-linking ratio 10:1): To 103 μ l *N*,*N*-dimethylacrylamide (MW 99.13 mg/mmol, density 962 μ g/ μ l, 100 mg, 1 mmol) and 15.5 mg *N*,*N'*-methylenebis(acrylamide) (MW 154.17 mg/mmol, 0.1 mmol), add 103 μ l water. Mix to dissolve. The final volume of the solutions is 272 μ l.

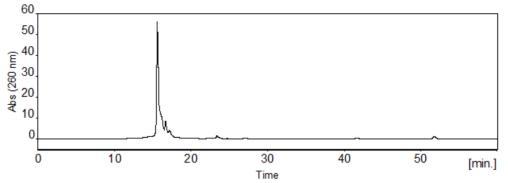
5% $(NH_4)_2S_2O_8$ Solution: To 5 mg $(NH_4)_2S_2O_8$ (MW 228.18 mg/mmol), add 95 µl water. Mix well (5 µl solution contains 1.1 µmol $(NH_4)_2S_2O_8$).

0.66 M TMEDA solution: To 49 µl TMEDA (MW 116.24 mg/mmol, density 0.777 mg/µl, 38.1 mg, 0.33 mmol), add water until the total volume reaches 500 µl. Mix well (5 µl solution contains 3.3 µmol TMEDA).

HPLC Conditions

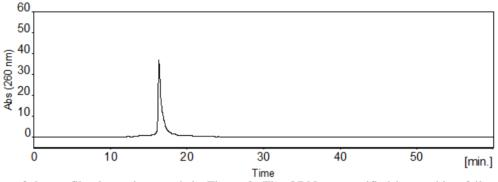
Column: C-18, 5 μ m, 100 Å, 250 × 3.20 mm; solvent A: 0.1 M triethylammonium acetate, 5% acetonitrile; solvent B: 90% acetonitrile; flow rate: 0.5 mL/min; detection: 260 nm; faster gradient: solvent B (0%-45%) in solvent A over 60 min; slower gradient: solvent B (0%-15%) in solvent A over 60 min.

HPLC of Crude ODN 2, Faster Gradient

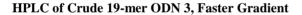


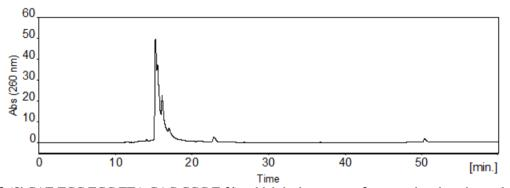
The enlarged version of the profile shown in trace a in Figure 2. Failure sequences were capped with polymerizable phosphoramidite during synthesis, and thus have longer retention times than the full-length sequence. ODN 2 is 5'-TCA TTG CTG CTT AGA CCG CT-3'.

HPLC of Pure ODN 2, Faster Gradient



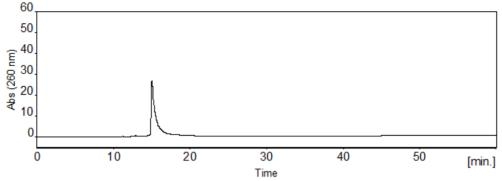
The enlarged version of the profile shown in trace b in Figure 2. The ODN was purified by catching failure sequences by polymerization.





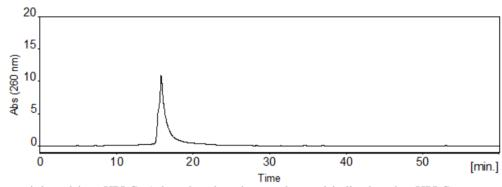
The 19-mer ODN 3 (5'-CAT TGC TGC TTA GAC CGC T-3'), which is the same as 2 except that there is one less base at the 5'-end, was synthesized using the same procedure for 2.

HPLC of Pure 19-mer ODN 3, Faster Gradient



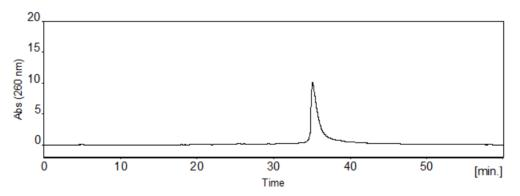
The 19-mer ODN 3 (5'-CAT TGC TGC TTA GAC CGC T-3') was purified using the same procedure for 2.

HPLC of ODNs 2 and 3, Faster Gradient

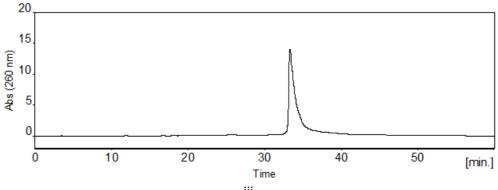


ODN 2 and 3 were co-injected into HPLC. A broadened peak was observed indicating that HPLC can resolve the 19-mer failure sequence from 20-mer full-length sequence.

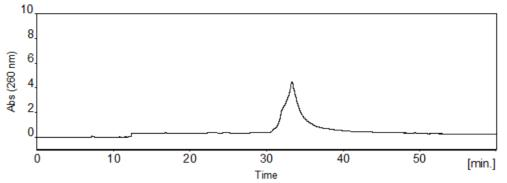
HPLC of Pure ODN 2, Slower Gradient





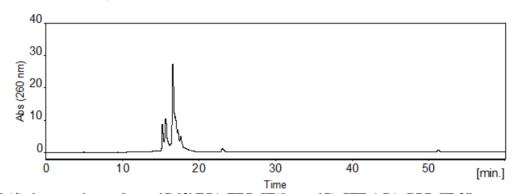


HPLC of ODNs 2 and 3, Slower Gradient



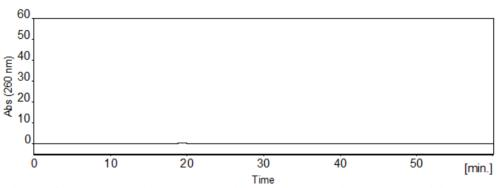
ODNs 2 and 3 (\sim 1:1 ratio) were co-injected into HPLC. With slower gradient, the two were better resolved. Under the same conditions, pure ODN 2 does not show a shoulder at the left side of the peak.

HPLC of 20-mer ODN 4 Containing 8-oxo-dG Treated with Ammonia



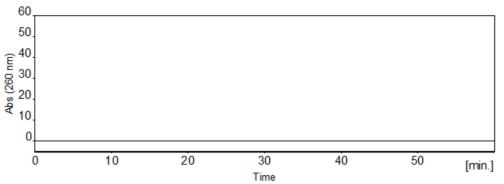
The 20-mer ODN (4) that contains an 8-oxo-dG [5'-TCA TTG CT(8-oxo-dG) CTT AGA CCG CT-3'] was synthesized and purified with reversed-phase HPLC (*RSC Adv.* 2014, 4, 8746). The product was heated in concentrated NH₄OH at 80 °C for 15 min. After cooling to room temperature, *n*BuOH was added. The precipitate was analyzed with HPLC. The fast gradient was used. The multiple peaks in the profile indicate that the ODN is not stable under such conditions. Because ODN 2 was also processed under the same conditions during purification and only showed a single peak, we infer that 2 does not contain damaged dG. This experiment gives additional proof that ODN is stable under radical acrylamide polymerization conditions.





During purification of ODN 2 using the catching by polymerization approach, after extraction of full-length sequence with water for three times, the gel was extracted for an another time. The 4^{th} extract was processed using the same *n*BuOH precipitation procedure and analyzed with HPLC. No UV active material is detectable indicating that three extractions are sufficient.

HPLC of blank control experiment



The catching failure sequences by polymerization ODN purification procedure was followed except that crude ODN was not added. After *n*BuOH precipitation and removal of supernatant, no solid residue was observable in the tube. The tube was washed with 30 μ l water, and 20 μ l was injected into HPLC to generate the profile, which showed no UV active material.